

Minutes

Of The

General Council Meeting

Held in the Warren Truss Chamber, 45 Glendon Street Kingaroy

On Wednesday 17 January 2018

Chief Executive Officer: Gary Wall

Our Vision

"Individual communities building a strong and vibrant region."

Our Values

A Accountability: We accept responsibility for our actions and decisions in managing the regions resources.

C Community: Building partnerships and delivering quality customer service.

H Harmony: Our people working cooperatively to achieve common goals in a supportive and safe

environment.

Innovation: Encouraging an innovative and resourceful workplace.

E Ethical Behaviour: We behave fairly with open, honest and accountable behaviour and consistent decision-

making.

V Vision: This is the driving force behind our actions and responsibilities.

E Excellence: Striving to deliver excellent environmental, social and economic outcomes.

SOUTH BURNETT REGIONAL COUNCIL MINUTES

Wednesday 17 January 2018

ORDER OF BUSINESS:

1.	LEAVE OF ABSENCE	1
2.	Prayers	1
3.	CONFIRMATION OF MINUTES OF PREVIOUS MEETING	1
3	.1 South Burnett Regional Council Minutes	1
4.	PORTFOLIO - ECONOMIC DEVELOPMENT, GOVERNANCE AND COMMUNICATIONS	2
4	.1 Economic Development, Governance and Communications Portfolio Report	2
4.2	GOVERNANCE (G)	3
-	.2.1 G - 2448122 - Annual Operational Plan 2017/18 Progress Report for the October December Quarter	
4	.2.2 G - 2448136 - Adoption of the Draft Corporate Plan 2018/19 to 2022/23	25
5.	PORTFOLIO - ROADS & DRAINAGE	27
5	.1 Roads & Drainage Portfolio Report	27
6.	PORTFOLIO - COMMUNITY, ARTS, TOURISM AND HEALTH SERVICES	29
6	.1 Community, Arts, Tourism and Health Services Portfolio Report	29
7.	PORTFOLIO - PLANNING & PROPERTY	32
7	7.1 Planning and Property Portfolio Report	32
8.	PORTFOLIO - WATER, WASTE WATER, WASTE MANAGEMENT, SPORT & RECREATION	32
8	Water, Waste Water, Waste Management, Sport & Recreation Portfolio Report	32
8.2	WATER & WASTE WATER (W&WW)	33
8.3	WASTE MANAGEMENT (WM)	33
8	3.3.1 WM - 2449210 - Proposing to Make Local Law No.6 (Waste Management) 2018	33
9.	PORTFOLIO - NATURAL RESOURCE MANAGEMENT, PARKS AND INDIGENOUS AFFAIRS	50
9	.1 Natural Resource Management, Parks and Indigenous Affairs Portfolio Report	50
9.2	NATURAL RESOURCE MANAGEMENT & PARKS (NRM&P)	51
S	1.2.1 NRM&P - 2449141 - Request from Wooroolin Lions Club to erect a shed structure howcase a historical peanut thrasher and to relocate the original Wooroolin Train Station from the Wooroolin Sportsground to Dalton Park in Wooroolin	
10.	PORTFOLIO - FINANCE, ICT & HUMAN RESOURCES	
	0.1 Finance, ICT and Human Resources Portfolio Report	
10.2		
_	0.2.1 F - 2448678 - Monthly Financial Statements	
	0.2.2 F - 2448993 - Second Quarter Review of 2017/2018 Operating and Capital Budge	
'	1 - 2440000 - Occord Quarter Neview of 2017/2010 Operating and Capital Budge	
11.	CONSIDERATION OF NOTICES OF MOTION	74
12.	Information Section (IS)	
1	2.1 IS - 2448544 - Reports for the Information of Council	74

13.	(CONFIDENTIAL SECTION	75
	13.3	CONF - 2439487 - Tender SBRC-17/18-06 - Lease of Coolabunia Saleyard & South	
E	3urne	ett Regional Council Dip Facilities	75
•	13.1	CONF - 2432662 - Exclusive Real Estate Agent - Sale of Surplus Properties	76
	13.2	CONF - 2443845 - Tender for Sale of 41 Macalister Street Murgon	77

Minutes of the meeting of the South Burnett Regional Council, held in the Warren Truss Chamber, 45 Glendon Street Kingaroy on 17 January 2018 at 9.01am

PRESENT:

Councillors:

Cr KM Campbell (Mayor), Cr RJ Frohloff, Cr GA Jones, Cr DA Potter, Cr TW Fleischfresser, Cr KA Duff, Cr RLA Heit

Council Officers:

Gary Wall (Chief Executive Officer), Lester Schumacher (General Manager Finance), Peter O'May (General Manager Corporate Services), Aaron Meehan (General Manager Infrastructure)

1. Leave Of Absence

Nil.

2. Prayers

A representative of the Kingaroy District Ministers Association, Pastor Andy Dunkin offered prayers for Council and for the conduct of the Council meeting.

3. Confirmation of Minutes of Previous Meeting

3.1 South Burnett Regional Council Minutes

Officer's Recommendation

That the minutes of the previous meeting held on Wednesday 13 December 2017 as recorded be confirmed.

Resolution:

Moved Cr KA Duff, seconded Cr RLA Heit.

That the minutes of the previous meeting held on Wednesday 13 December 2017 as recorded be confirmed.

Carried 7/0 FOR VOTE - Councillors voted unanimously

CONSIDERATION OF BUSINESS SECTIONS INCLUDING BUSINESS ARISING OUT OF MINUTES OF PREVIOUS MEETINGS

See Business Function Headings

4. Portfolio - Economic Development, Governance and Communications

4.1 Economic Development, Governance and Communications Portfolio Report

Summary

Mayor Campbell presented his Economic Development, Governance and Communications Portfolio Report to Council.

Officer's Recommendation

That Mayor Campbell's Economic Development, Governance and Communications Portfolio Report to Council be received.

Resolution:

Moved Cr KM Campbell, seconded Cr TW Fleischfresser.

That Mayor Campbell's Economic Development, Governance and Communications Portfolio Report to Council be received.

Economic Development

Mundubbera to Jandowae Roads Working Group

Members of the Mundubbera to Jandowae Road Working Group met at Darr Creek Oasis to travel to Mundubbera, stopping at locations along the way. Brief consultations were held at different stops and the car convoy saw first-hand the state of the various sections of road through to Mundubbera. The opportunity to experience the road from a fully laden timber truck was presented to the group and taken up by RDA Wide Bay Burnett Executive Officer, Scott Rowe. The road trip concluded with a Working Group meeting which was hosted by North Burnett Regional Council. All participants on the road trip gained a better understanding of the road condition, reinforcing the purpose of the working group's establishment.

Building a Better Burnett Project

BIEDO Inc received funding under the Australian Government's Building Better Regions Fund to undertake a business growth related project in partnership with University of Southern Queensland and South Burnett Regional Council. The Building a Better Burnett project will be commenced in 2018.

Disaster Recovery Exercise

Economic Development participated in Council's first Disaster Recovery exercise, developing a broader understanding of the role of the Economic Recovery Sub Group, how the different sub groups work together and the importance in documenting appropriate Disaster Recovery planning. The Economic Recovery Sub Group will establish an Economic Recovery plan through 2018. Formulation of the Economic Recovery plan will be informed through actions being undertaken by the Economic Recovery Sub Group as a result of the storms which caused widespread damage over the Christmas-New Year period.

Governance and Communication:

Recent Extreme Weather Events

With the seasonal outlook from the Bureau of Meteorology advising that December was likely to be wetter than average for our region, the South Burnett was impacted by several severe storm events between Boxing Day and New Year's Day. Council has been working since that time with local service providers such as BIEDO to capture information on the impact of the events on properties and has worked to try and meet the guidelines so that our community could access

funding support from State and Federal Government. The reality is that our region will not qualify for Natural Disaster Relief and Recovery Arrangements however there is still support available to those who have been impacted through local agency support. For information on support services available please contact Council.

I would like to take this opportunity to thank the emergency services, Council service staff, community service agencies as well as locals who came together to help remove trees from roads, make safe dwellings, undertake temporary repairs and provide baked goods to show how much our community cares for each other.

Lady Florence Bjelke-Petersen State Funeral

It was with sadness that we heard of the passing of Lady Flo. As the State funeral was announced just before Christmas, there was a significant amount of work behind the scenes which had to be undertaken by Council between Christmas and New Year's Day. I would like to thank our CEO Gary Wall and his staff for their tireless work during this difficult time for the Bjelke-Petersen family.

Draft Corporate Plan 2018 - 2022

At the meeting today, Council will consider the adoption of the draft Corporate Plan for 2018/19 to 2022/23. If adopted this draft plan will then be made available for community review and feedback during February. Council will be hosting consultation sessions at Blackbutt and Nanango on 8 February as well as at Kingaroy, Wondai and Murgon on 15 February. The draft plan will also be available on our Council website and at our customer service centres during February. It is anticipated that Council will adopt the finalised corporate plan at the Ordinary Meeting in March.

Carried 7/0 FOR VOTE - Councillors voted unanimously

4.2 Governance (G)

Officer's Report

4.2.1 G - 2448122 - Annual Operational Plan 2017/18 Progress Report for the October - December Quarter

Summary

The Annual Operational Plan details the projects, services and initiatives that Council planned to deliver for the 2017/18 financial year. Pursuant to section 174(3) of the *Local Government Regulation 2012* a report must be presented to Council at regular intervals detailing the progress towards the implementation of the Annual Operational Plan.

Officer's Recommendation

That in accordance with section 174(3) of the *Local Government Regulation 2012*, the progress report for the October – December Quarter be adopted.



Executive Services Operational Plan 2017/18

To effectively plan, manage and deliver Council services and regulatory responsibilities to and on behalf of the organisation

Chief Executive Officer Officer Responsible:

Mission:

Executive Services, Strategy Planning, Council Operations Management, Human Resource Management, Workplace Health and Safety, Economic Development, Tourism and oversight of organisational operational matters. Responsibilities:

Inform Consult Involve

Internal & External Stakeholders

A skilled and sustainable workforce

DEPARTMENT: EXECUTIVE SERVICES

Mission: To effectively plan, manage and deliver Council services and regulatory responsibilities to and on behalf of the organisation

Significant activities	activities		
Key Performance Indicator	Link to Corporate Plan	Customers	Engagement Level
Strengthen, maintain and actively contribute to the Wide Bay Burnett Regional Organisations of Council advocating Council's strategic and operational position on key issues Meeting with Ministers half yearly as part of WBBROC	Effective advocacy and strategic partnerships	Internal & External Stakeholders	Inform Consult Involve
2nd Quarter Update: Mayor & CEO attended the WBBROC meeting held in Maryborough on 24 August 2017 and 16 November 2017 SBRC Mayor along with other Wide Bay Mayors took opportunity to present delegations to various Ministers during the recent cabinet meeting held in Maryborough & Bundaberg. Due to State Election WWROC offd not meet in Brisbane in November and consequently did not have our half vearly representations with relevant Ministers.	017 during the recent cabinet meeting held in Ma f vaartv representations with relevant Ministe	aryborough & Bundaberg.	

2nd Quarter Update:

Develop a strategic human resource management plan by 30 December 2018.

Preliminary work commenced, Human Resource Policy and Procedure is under constant review to contribute to the redevelopment of Council's HR Management plan 2018/19. Changes to the Queensland Industrial Relations Act 2016 are currently under review for inclusion in Council's Plan. Presentation of a draft plan is proposed by September 2018.

Inform	Involve
Informal 9 External Statesholders	III GIII a C EXIGIII SI
Continue to promote a 'safety first'	environment
New safety management system implemented and first review undertaken by 30 June 2018	Delivery of the Enforceable Undertaking to comply with the regulators timeframes as described

2nd Quarter Update:

Zero Harm Strategic Plan has been implemented, SET has agreed to the principles of the Plan, initiatives such as Supervisor/Management Safety Handbooks are distributed on a 3 monthly basis to disseminate safety information and practices to all employees. Contractor compliance has been addressed through the introduction of the Beakon Safety Control System, as part of that implementation all employees have undertaken online safety induction refresher All deliverables have been met within the required timeframes, final audits for the EU are completed and identified non-compliance and corrective actions are to be addressed by 30 March 2018. Further audits using the National Assessment Tool will be conducted following the March 2018 cut-off date to assess the safety system measurement against national standards. Final reporting to the regulator will be completed by the set date in June 2018 to finalise the EU.

DEPARTMENT: EXECUTIVE SERVICES

Mission: To effectively plan, manage and deliver Council services and regulatory responsibilities to and on behalf of the organisation

Significant activities	ıctivities		
Key Performance Indicator	Link to Corporate Plan	Gustomers	Engagement Level
Implement the South Burnett Economic Development Strategy	Continue to implement the Economic Development Strategy	Internal & External Stakeholders	Inform Consult Involve

2nd Quarter Update:

Revised 2020 South Burnett Economic Development Strategy adopted by Council at Ordinary Meeting held 16 August 2017.

2020 South Burnett Economic Development Strategy presented to business groups and local residents through 2017 Roadshow.

developed and projects, activities and measurement of forward implementation. The connection between the 2014-19 Economic Development Strategy and the 2020 Economic Development Strategy has now Strategy. An ongoing review and use of components from the 2014-19 Economic Development Strategy is being documented and South Burnett Directions will next meet in February 2018 to further define the Through meetings with South Burnett Directions in October and December, discussion has focused around making the connection between the 2014-19 Economic Development Strategy Workshop held in March 2017, how the 2020 Economic Development Strategy was being mapped and South Burnett Directions Board Members have commenced their determination of 'scaffolding' (forward implementation framework) and measurement for the 2020 Economic Development Senior Economic Development Officer working closely with South Burnett Directions Board to identify a more detailed implementation program. scaffolding and the ongoing makeup of the South Burnett Directions Board, noting industry representation and scaffolding in this review.

An Economic Development Quarterly Activity Report was published by Council in November and a second Activity Report will be presented to Council in February 2018.

Inform	Consult	Involve
	Internal & External Stakeholders	
Continue to promote the Court Burnett as	Collinate to promote the South Burnett as	a premier tourist desumation
	Implement the South Burnett Tourism Strategy	

2nd Quarter Update:

Facilitated Tourism Workshop, attracting more than 50 tourism operators, held 20 July 2017. Report from workshop circulated to all attendees.

Attended Gold Coast and Wide Bay Caravan, Camping & Travel Shows under brand 'South Burnett'

2020 South Burnett Economic Development Strategy incorporates Visitor Economy. Visitor Economy Action Plan presented to Council Portfolio on 26 September 2017

Burnett Rewards/Reward of rourism, Brisbane's Regional Havours event and networking between operators, speakers, volunteers and Council. The Forward Marketing plan publishes 6 months forward activity to enable public the opportunity to leverage/partner Council's marketing spend/activity and generate further connection within industry for regional marketing. The second South Burnett Unpacked is scheduled for showcasing the location and covered lopics relevant to tourism including Economic Development Strategy/Visitor Economy Action Plan, impact of events in regional economy, regional destination events, South Implementation of Visitor Economy Action Plan reflected through changes to promotional and marketing materials reflecting target markets, publishing forward marketing material in the Economic Development Activity Report and successful execution of the first quarterly industry networking function, South Burnett Unpacked, held at Yallakod (BP Dam) on Thursday 23 November attracted approx. 50 participants, Tuesday 20 February at the Bunya Mountains

A refresh of the South Burnett Touning Guide has been completed in cooperation with South Burnett Times for printing and distribution in 2018.

DEPARTMENT: EXECUTIVE SERVICES

Mission: To effectively plan, manage and deliver Council services and regulatory responsibilities to and on behalf of the organisation

Significant activities	courses		
Key Performance Indicator	Link to Corporate Plan	Customers	Engagement Level
Continuation of the hospital board foundation fundraising and ongoing monitoring of the operations related infrastructure to meet communit to the South Burnett Day Hospital completing the existing contract	Provide & maintain appropriate infrastructure to meet community needs	Internal & External Stakeholders	Inform Consult Involve
2nd Quarter Update: The board continues to function within the parameters of the foundation and Chief Executive Officer is the nominated secretary for the foundation monitoring the operations	minated secretary for the foundation monito	ving the operations	



Corporate Services Operational Plan 2017/18

& facilities to meet the community's needs.

Mission:

General Manager Corporate Services

To support Council achieve sound governance, implement appropriate planning & regulatory controls and provide community services

Officer Responsible:

Department Management, Environment and Waste, Libraries, Natural Resource Management and Parks and Gardens, Planning and Land Management, Social and Corporate Performance. Responsibilities:

DEPARTMENT: CORPORATE SERVICES

To support Council achieve sound governance, implement appropriate planning & regulatory controls and provide community services & facilities to meet the community's needs Mission:

Significant activities	ctivities		
Key Performance Indicator	Link to Corporate Plan	Customers	Engagement Level
Development of the Corporate Plan 2018-2022 by 30 June 2018	An informed and engaged community	Internal and External Stakeholders	Inform Consult Involve

2nd Quarter Update:

The revised draft plan was circulated to Councillors and the Senior Management Team for A project schedule has been developed and approved by the CEO. Council and the Senior Management Team have been briefed on the schedule. Mead Perry Group has been appointed to assist Council with Additionally a survey of the community was conducted prior to the workshop. From the workshop a draft corporate plan was developed and circulated to Councillors and Senior Management Team. An internal the development of the Plan and facilitated a workshop in October with Councillors and the Senior Management Team. A scan was conducted of Council's strategies, plans and reports to inform the process. feedback. The corporate design of the draft plan has been completed and has been sent out for reviewed by Councillors and the Senior Management Team. steering group was formed with 4 Councillors and 5 staff representatives to consider feedback and revise the draft plan.

The draft Corporate Plan 2018-2022 will go to the Ordinary Meeting of Council in January for adoption prior to community consultation

Community consultation will be conducted from 1 to 28 February with face to face sessions scheduled in Blackbutt (8th), Nanango (8th), Kingaroy (15th), Wondai (15th) and Murgon (15th). The draft plan will be available from Council's Customer Service Centres / Libraries in Blackbutt, Nanango, Kingaroy Proston, Wondai and Murgon.

Feedback will be considered by the internal steering group with the final draft plan circulated and tabled for discussion at Portfolio meeting in March 2018.

It is anticipated that the final draft plan will be adoption at the Ordinary Meeting of Council later that month - March 2018.

Inform Consult
Internal and External Stakeholders
Infrastructure that meets the communities needs
Grants, capital works and maintenance programs 2017/18 delivered on time and within budget by 30 June 2018

2nd Quarter Update:

There was a small number of Capital Projects that have been carried forward from 2016/17 as a result on the focus of resources toward ensuring W4Q projects. Sport and Rec grants and R4R (Rail Trail) projects are completed within the funding agreements. The 2016/17 carried forward Capital Projects and 2017/18 Capital Projects will be a focus of the Department during the second quarter as will the roll out of the W4Q (2) projects to meet the projected cash flow forecasts.

DEPARTMENT: CORPORATE SERVICES

To support Council achieve sound governance, implement appropriate planning & regulatory controls and provide community services & facilities to meet the community's needs Mission:

Significant activities	ctivities		
Key Performance Indicator	Link to Corporate Plan	Customers	Engagement Level
Operational Plan 2017/18 quarterly reviews adopted by Council Delivery of the Annual Report 2016/17 by 30 November 2017	Ethical, accountable and transparent decision making	Internal and External Stakeholders	Inform Consult Involve

2nd Quarter Update:

Operational Plan 2017/18 1st Quarter Review was adopted at the Ordinary Meeting of Council in October as scheduled.

Operational Plan 2017/18 2nd Quarter Review is out for update and will be tabled at the Ordinary Meeting of Council in January 2018 for adoption.

Management Team for review. The report was adopted by Council within 30 days of the financials being certified as legistative required – adopted at the Special Meeting of Council on 26 October 2017. Printed Annual Report 2016/17 was prepared in draft with the Senior Management Team providing content and reviewing branch information in August and September. The draft committee, Councillors and the Senior required by the External Auditors and was available through the Finance Department to the External Auditors in September. The report was provided to the Audit Committee, Councillors and the Senior nnual-report copies of the Report are available for purchase from Council's Customer Service Centres or available for download / viewing via Council's website http://www.southburnett.cld.gov.au/ai

Operational Risk Registers and Treatment Plans developed by 31 October 2017 Operational Risk Registers and Treatment Plans reviewed 6 monthly on schedule as at 30 June 2018	-		
Fraud and Corruption Prevention Management Framework managed and compliant as at 30 June 2018 management	Effective infancial and business management	Internal and External Stakeholders	0.
Internal Audit Plan activities and management of internal audit requirements completed as per schedule			_
for 2017/18 by 30 June 2018			_

Inform Consult

nvolve

2nd Quarter Update:

Meetings conducted with each Department, Corporate Risk Registers and Treatment Plans prepared and signed off by CEO. High and Extreme rated corporate risks and associated freatment plans presented to being formally defined with a framework document in draft and being processed by the Steering Group. A flow chart for the processing for Fraud and Corruption complaints is being finalised with the development Revised Plan signed by CEO and presented to the Audit Committee in the 1st quarter of 2017/18. Further to this review the Fraud and Corruption Prevention Management Steering Group is progressing the actions within the plan. The Framework is currently /updated Register and Plan will be presented to the CEO for authorisation by 31 January. The Register and Plan will be presented to the Audit Committee at the next scheduled meeting in February 2018. Senior Management Team and Audit Committee. Review scheduled for January 2018 has commenced with the Senior Management Team provided a scheduled period for review and update. Fraud and Corruption Prevention Management Plan 2016-2019 reviewed and updated by the Fraud and Corruption Prevention Management Steering Group.

Qualified Suppliers). Review of Investment Management (2017-18 002 Investment Management) is in progress. Other scheduled audits in the order of their priority are review of - Grants and Subsidies Received, Revised Internal Audit Plan (dated 28 August 2017) is in progress. Two (2) internal audit reports published during this quarter (2016-17 005 Telephone & Mobile Expenditure and 2017-18 001 Preferred or Pre-Councillor Expenses, Asset Management, Inventory Management and Other Receivables.

of forms and associated documents to be finalised in the 3rd Quarter

Audit Committee met on 10 October to receive the signed financial statements of Council for the FY 2016-17. KPMG, Council's new external auditor, expected to deliver the external audit plan for 2017-18 in the upcoming meeting scheduled on 20 February 2018. Inform

DEPARTMENT: CORPORATE SERVICES

Mission: To support Council achieve sound governance, implement appropriate planning & regulatory controls and provide community services & facilities to meet the community's needs

note afformation and an analysis of some state of the sta		
	Customers	Engagement Level
Develop organisational customer service standard	Internal and External Stakeholders	Inform Consult Involve

2nd Quarter Update:

Draft organisational customer service standard being developed. Consultation to commence early 2018. Adoption of standard by 30 June.

Deliver library services to the region pursuant to the Queensland State Library agreement	Building vibrant, healthy, supportive and indusive communities	Internal and External Stakeholders	Consult
2nd Quarter Update:			
Public Libraries Outcome Report to self-assess whether Council has met their obligations under the Service Level Agreement, and identify where the gaps are, was completed and submitted to the State I	Level Agreement, and identify where the gaps	are, was completed and submitted to t	ne State L

Library of Queensland.

The 2016-2017 Queensland Public Libraries Statistical Return was completed and submitted in accordance with the Service Level Agreement for Public Libraries

Library statistics for the period July through to December 2017:-

74,982 and returns 105,533. Visitation across the service was 79,141.

A total of 16 adult programs such as author/information talks, writers workshop and mental health events where held with 229 attendees.

The number of Group meetings at the library was 170 with 1,241 attending.

65 Story Time sessions with 836 participants and 68 Rhyme Time sessions with 791 participants have been held. In addition to this, 19 children's programs such as hotiday activities and school/kindergarten visits to the library have been hosted, with 1,049 attendees.

Outreach programs including partnerships with Child Heath, visits to schools and a pop up library for Cherbourg Women's Health that were delivered during this period totalled 42 sessions with 660 attendees

CORPORATE SERVICES **DEPARTMENT:**

To support Council achieve sound governance, implement appropriate planning & regulatory controls and provide community services & facilities to meet the community's needs Mission:

Significant activities	ctivities		
Key Performance Indicator	Link to Corporate Plan	Customers	Engagement Level
Facilitate and support community development through effective implementation and delivery of the Community Grants Program	Encourage and support community organisations to enhance their sustainability	Internal and External Stakeholders	Inform Consult Involve

2nd Quarter Update: Round One (1) successfully conducted for the Community Events Sponsorship, Community Regionally Significant Events Sponsorship and Community and Community Hall Public Liability Grant. Councillor Discretionary Funds, In-kind Sponsorship and Bitte Performance Youth Grant has had unprecedented level of interest in the first 3 months of the program. Council supported the alteration to the budget from within the Community Grants Program allocation whereby Elite Performance Youth Grant is increased by \$5,000 from Project/Program One-off Sponsorship and \$1,000 from the Council allocation from RADF given that Arts Queensland approved the reduced funding.

Funding approved Round One (1):

Community Events Sponsorship - \$23,497.81, Community Regionally Significant - \$10,000, Hall Public Liability Grant - \$6,951.74, Elite Performance Youth Grant - \$6,000 Healthy Communities - \$0.00, Project/Program One-off Sponsorship - \$18,000, RADF - \$6,260

Since July, Council has approved and funded the following applications for In-kind Sponsorship

	Applicant	ActivityFvent	Provided	Applicant	Activity/Event	Provided
	South Burnett Suicide Prevention Working Group	Winter Warmers	100 Chairs Delivered & Picked Up	Wondai Senior Citizens Club	Seniors Week Day 2017	Set up of tables and chairs in Wondai Town Hall
	Wondai Garden Expo	September Garden Expo	100 Chairs	C&K Kindy Blackbutt	Kindy Fete	Road Closed Barriers, Orange Mesh & Signage
	Saint Paul's Lutheran Church Murgon	Health Talk	80 Chairs supplied	Nanango Funfest (mardi gras)	Mardi Gras	10 Wheelie Bins, Open & Clean Toilets, Open Gates, unlock lights and power to stage
	Nanango Netball Association	Central Burnett Challenge Netball Camival	8-10 Wheelie Bins delivered	Relay for Life Captains Dinner Committee	Captains Dinner	Set up, Clean up and skip bin
	Wondai AP&I Society	Wondai 100th Show	Supply of Chairs, Wheelie Bins & Gazebo	Murgon Rotary	Skate Park Opening	Chairs delivered and set up
	Barambah Bowhunters & Field Archers Assoc Inc.	ABA State Final	10 x Wheelie & 2 x Skip Bin	Wondai Junior Rugby League	Grand Final	Supply of Mesh, Wheelie Bins and Toilet Clean
	Blackbutt Singers Inc.	Gala Regional Concert - Blackbutt Hall	60 x Chairs supplied	Proston Car Rally Club Inc.	Rally Car Race	12 x Wheelie Bins
	Rotary Club of Murgon	Murgon Music Muster	10 x Wheelie bins supplied with 20 Wheelie bins to be emptied Mon, Wed, Fri	Kingaroy Christmas Camival Committee	Kingaroy Christmas Carnival	TMP & Implementation, Chairs, Signage
	Wondai AP&l Society	Wondai Christmas Eve Fair	TMP & Implementation, Chairs, Signage	Murgon Business & Dev Assoc	Murgon Christmas Carnival	Implementation of TMP & Wheelie Bins
	Wondai Baptist Church	Combined Church Services	50 x Chairs	Maidenwell Community Group	Lifeflight Fundraiser	1 x Marquee
-						

Council has been advised that the 2017/2018 bid to Arts Queensland for RADF funds have been decided - Arts Queensland \$7,500 (60%), Council \$5,000 = Total 2017/2018 \$12,500. Council requested - Arts Queensland \$9,000, Council \$6,000 = Total 2017/2018 \$15,000. The budget has been adjusted according to the funding allocated by Arts Queensland.

DEPARTMENT: CORPORATE SERVICES

Mission: To support Council achieve sound governance, implement appropriate planning & regulatory controls and provide community services & facilities to meet the community's needs.

Significant activities	ctivities		
Key Performance Indicator	Link to Corporate Plan	Customers	Engagement Level
Compliance with Council's Environmental Authority for Waste Disposal Provision of cost effective and environmentally responsible waste management services and facilities Collaboration with neighbouring regions in the Implementation of the Regional Waste Management Strategy	Environmentally responsible and efficient waste management	Internal and External Stakeholders	Inform Consult

2nd Quarter Update:

The Waste Collection Contractor continues to comply with the Key Performance Indicators (KPIs) established in the Waste Collection Contract. That is, JJ Richards is meeting the criteria for a limited number of missed bins, delivering new bins within the specified time period, repaining and/or replacing damaged bins within the prescribed timeframe and minimising contractor specific servicing complaints. There have been 312 Waste Collection complaints recorded year to date, with 343,092 waste collection services being "conducted". This equates to a 99.91% successful wheelie bin collection rate over the year to date.

Inform Consult
Internal and External Stakeholders
Manage identified public health and environmental issues in accordance with relevant legislation
Public health licence applications, routine inspections of licensed premises and complaint investigation management effectively managed and actioned

2nd Quarter Update:

The year to date figures for public health applications are as follows:

5 New Food Business Licence Applications; 11 change of Licensee Applications; 20 Temporary Food Applications; 46 Non-Profit Temporary Food Applications; and 8 Private Water Samples Applications

There were also a total of 37 Environmental Health Customer requests received year to date. The break up being 8 Food; 18 Public Health, 11 Immunisation Record enquiries

Internal and External Stakeholders
Our region's environment assets are promoted, protected and enhanced
Effectively manage environmental authority registration applications, routine inspections of registered activities and environmental protection complaints

Inform Consult

2nd Quarter Update:

No new Environmental Authority Applications have been received year to date.

58 Environmental Complaints received year to date.

CORPORATE SERVICES DEPARTMENT:

Mission: To support Council achieve sound governance, implement appropriate planning & regulatory controls and provide community services & facilities to meet the community's needs.

Significant activities	activities		
Key Performance Indicator	Link to Corporate Plan	Customers	Engagement Level
Regulation of Council's local laws	An active, safe and healthy community	Internal and External Stakeholders	Inform Consult
 2nd Quarter Update: The following Customer Requests/Complaints were received year to date: 637 Animal management, 61 Animal attack; 6 drumMUSTER requests to receive; 190 Overgrown allotments; 2 Waste bin hire enquiries; 54 General Local Law; 8 Abandoned vehicles; and 19 Illegal parking The following Local Law applications were received year to date: 7 Excess animal applications; 9 Regulated dog applications; 17 Footpath applications; and 409 new Animal registrations. There was also 322 Animals impounded and 212 properties were issued Compliance Notices for Overgrown allotments. 	.s; 2 Waste bin hire enquiries; 54 General Local registrations.	Law, 8 Abandoned vehides; and 19 IIIe	egal parking
Local Laws reviewed as per local law review schedule 2018/20	Ethical, accountable and transparent decision-making	Internal and External Stakeholders	Inform Consult Involve

2nd Quarter Update:

No progress to date

Inform	Consult
Internal and External Stakeholders	ווופ וומ מות באפוומ אמיפוואספוא
Balanced development that preserves and	enhances our region
Assess development applications in a timely manner in accordance with the legislation in order to achieve	long term sustainable development for the South Burnett Region

2nd Quarter Update:

Council adopted the South Burnett Regional Council Planning Scheme 2017 that commenced on 2 October 2017. This document provides amended provisions that should reduce trigger for applications and facilitate land development. Council completed proposed alignment amendments to the Planning Scheme to comply with the requirements of the Planning Act 2016. It is anticipated that the amendments will be adopted at the start of the next

DEPARTMENT: CORPORATE SERVICES

To support Council achieve sound governance, implement appropriate planning & regulatory controls and provide community services & facilities to meet the community's needs Mission:

Significant activities	activities		
Key Performance Indicator	Link to Corporate Plan	Customers	Engagement Level
Provide building, plumbing and drainage regulatory services to meet legislative requirements	An active, safe and healthy community	Internal and External Stakeholders	Inform Consult
2nd Quarter Update: Council issued a total of 370 development permits for building, plumbing and planning applications YTD.			
Provide and maintain Council owned saleyard and cattle dips as per legislative requirements and review future operational arrangements	Council commercial facilities that meet the communities needs	Internal and External Stakeholders	Inform Consult

2nd Quarter Update:

Following an Expression of Interest process Tenders for the lease of the Coolabunia Saleyards and South Burnett Regional Council Dip Yards closed 17 November 2017. Three (3) responses were received and assessed by an evaluation panel, with a formal report to be presented for Council consideration 17 January 2018. Capital works is continuing at the Coolabunia yards with the construction of new loading ramp.

	Dipped	3,546	63	361	
	Inspected	2,740 head			
d Figures	Yarded/Sold	2,219 head	-		
YTD - Sale/Dip Yard Figu	Venue	Coolabunia	Wondai	East Nanango	

2nd Quarter Update:

Provide and maintain Council owned aerodromes as per legislative requirements

Weekly safety inspections at Kingaroy and Wondai airports have been conducted in accordance with CASA requirements. There have been no safety incidents reported or observed in this quarter

Inform Consult

Internal and External Stakeholders

Council commercial facilities that meet the communities needs

Annual Aerodrome Technical Inspection for Kingaroy Airport has been conducted and Annual Lighting Inspection arranged to be undertaken.

Nanango Airfield is currently dosed while work is being carried out to ensure safety of the users. This is primarily in providing appropriate Take Off Distance Available (TODA), difficulty accessing neighbouring properties to trim trees is hindering Council's ability to resolve this issue and that the runways are within the maximum allowable longitudinal slope.

DEPARTMENT: CORPORATE SERVICES

To support Council achieve sound governance, implement appropriate planning & regulatory controls and provide community services & facilities to meet the community's needs. Mission:

Significant activities	ctivities		
Key Performance Indicator	Link to Corporate Plan	Gustomers	Engagement Level
Provide well planned and maintained open space, parks and rail trails network compliant with asset inspection and maintenance schedule. Develop a South Burnett Sport & Recreation Strategy	Our Region's environment assets are promoted, protected and enhanced	Internal and External Stakeholders	Inform Consult Involve

2nd Quarter Update:

Sport and Recreation Infrastructure Plan consultation conducted by Ross Planning is progressing well with community workshops being completed in the following towns Blackbutt, Nanango, Murgon, Proston, Kingaroy and Wondai with varying attendance. School visits (Principal chat and playshop/workshop with students) completed. Community & Club Surveys closed on the 30 November with 195 Community responses and 37 Club responses received. Facility audit inspections have also been completed A workshop was held on 1 November on key issues from consultation and facility inspections with SRBC Councillors focussed on strategic direction and policy. Discussions were held at the time about ensuring the Plan was well written and considered, rather than rushing to meet the deadline and the discussion resulted in informal agreement that a solid draft by the end of March would be sufficient (Updated limetable for delivery was agreed as detailed below).

Task	Proposed New Time Frame
Councillor workshop on key findings from consultation and facility inspections*	Week commencing 12 February 2018
Preliminary draft Plan for review by Council Officers	26 February 2018
Councillor workshop on draft Plan	Week commencing 5 March 2018
Council endorse draft Plan for public exhibition	21 March 2018
Sport and town/village workshops	26 March – 6 April 2018
Broader public consultation on draft Plan	26 March – 6 April 2018
Collation and consideration of public submissions	9 – 20 April 2018
Council consideration of public submissions, amendments to Plan and consider adoption	25 April 2018
Amendments to final Plan delivered to Council	Pending adoption

YTD - Occupancy Figures

Avg Length of Stay	3.15 days	6.00 days
Occupants	4,243	6,408
Venue	Bjelke Petersen Dam	Boondooma Dam

South Burnett Rail Trail – Safety markers have arrived and will be installed mid-January 2018 at (1/tm intervals) to allow users to notify emergency services of a more accurate location if assistance is required.
Keys have been allocated to Murgon, Kingaroy & Nanango Ambulance Stations. General Maintenance (spraying & slashing) was undertaken during this quarter.

CORPORATE SERVICES DEPARTMENT:

Mission: To support Council achieve sound governance, implement appropriate planning & regulatory controls and provide community services & facilities to meet the community's needs.

		Significant activities	t activities		
	Key Pe	Key Performance Indicator	Link to Corporate Plan	Customers	Engagement Level
Deliver regional cemelte needs	ery and associated se	Deliver regional cemetery and associated services that meet current and future burial and remembrance needs	Effective business management	Internal and External Stakeholders	Inform Consult
2nd Quarter Update: Cemeteries - Year to Date	late				
Blackbutt	1 Burial	1 Placement of Ashes			
Booie	Ē	₹			
Kumbia	1 Burial	1 Placement of Ashes			
Memerambi	Nii	N.			
Murgon	15 Burials	1 Placement of Ashes			
Nanango	21 Burials	1 Placement of Ashes			
Proston	2 Burials	1 Placement of Ashes			
Taabinga	25 Burials	4 Placement of Ashes			
Tingoora	Nii	Ni			
Wheatlands	Ni	N.			
Wondai	12 Burials	4 Placement of Ashes			



Finance Operational Plan 2017/18

To provide excellent financial services and professional advice to enable our organisation to achieve its goals

General Manager Finance Officer Responsible:

Mission:

Department Management, Property and Rating, Procurement and Stores, Financial Planning and Sustainability, Asset Management, Plant and Fleet Management. Responsibilities:

DEPARTMENT: FINANCE

Mission: To provide excellent financial services and professional advice to enable our organisation to achieve its goals

Significant activities	ctivites		
Key Performance Indicator	Link to Corporate Plan	Customers	Engagement Level
2018/19 Annual budget is prepared and adopted by Council by 30 June 2018 Quarterly budget reviews of 2017/18 budget are provided to Council no later than, October, February, April and June Unqualified Audit Certificate from Queensland Audit Office Maintain debt recovery processes	Effective financial management	Internal and External Stakeholders	Inform Consult Involve

2nd Quarter Update:

Workshops held with Council and the Budget Managers for the development of the Capital Budget 2018/19.

Operational Expenditure budget packs forwarded to various budget managers in early December for completion by end of January 2018.

Second quarter 2017/18 budget review in process for adoption at the January 2018 General Meeting.

External Audit of the 2016/17 Financial Statements completed within the agreed timetable. QAO signed off on non-qualified financials 2016/17.

Internal debt recovery processes continuing. Specialist Debt Recovery firm commenced services with the first recovery letter sent late November 2017.

	Internal Stakeholders	
An organisation that is characterised by	elective leadership, responsible	management and quality service delivery
	Develop a business continuity plan for the organisation by 30 December 2018	

Inform Consult Involve

2nd Quarter Update:

Business Continuity and Recovery Plan reviewed during 2016/17 external audit noting that the need for the plan to be tested. Plan to be lested and further work to be undertaken to document existing Information Technology intrusion controls. Information Technology has advanced the purchase and install of a new software based phone/communications system. Most cost effective solution to the duplication of existing Information Techndogy Systems determined to be an on premise solution by Senior Executive Team. This project will progress coincidentally with the refurbishment of the Nanango Office

DEPARTMENT: FINANCE

Mission: To provide excellent financial services and professional advice to enable our organisation to achieve its goals

Significant activities	ctivities		
Key Performance Indicator	Link to Corporate Plan	Gustomers	Engagement Level
CapEx Budget 2017/18 prepared and adopted by Council within statutory and organisational timeframes Asset Management Plans, Register and Valuations up to date as 30 June 2018 10 year capital works plan prepared for future budget considerations by January annually.	Infrastructure that meets our community needs		

2nd Quarter Update:

Second quarter review of the 2017/18 capex budget undertaken for adoption at the January 2018 General Meeting.

Shepherd Services engaged to:

- Undertake a strategic assessment of existing Asset Management Plans, set the process and assist with redeveloping those plans. Timing to be finalised.
 - Undertake a desktop review of the Asset Registers including valuations for all asset classes

Matched State Funding obtained to undertake a condition assessment of all Building assets also to include an Insurance Register as an outcome. Funding completion milestone is June 2019. Infrastructure Services Department fast tracking the Road Asset Condition Assessment System (RACAS) Project to renew the Road and Drainage Asset Register

Initial Council workshops held to begin the preparation of the 10 year capex program for the 2018/2019 financial year.

|--|

nsult olve

2nd Quarter Update:

Monthly and adhoc reporting made available to budget and project managers and Council to facilitate project monitoring. Property and Plant capital expenditure programs being implemented along with the "Works for Queensland" projects (both rounds 1 and 2).

Successful funding application for the assessment for the Buildings Asset dass will be the basis of an ongoing capital and maintenance investment program.

Automated Plant and Fleet maintenance schedules and maintenance kit lists via Council business system (TechOne) continues to be refined. To access another Local Government contract to facilitate an automated system of just in time purchasing of the maintenance repair kits. Capital program is on track with several major purchases for truck replacements approved by Council in October and November 2017.



Infrastructure Operational Plan 2017/18

The provision of quality services and infrastructure for our growing community that is planned, provided and managed on sound asset Mission:

management principles and adopted levels of service

Officer Responsible: General Manager Infrastructure

Department Management, Design & Technical Services, Roads & Drainage Water & Wastewater Responsibilities:

DEPARTMENT: INFRASTRUCTURE

Mission: The provision of quality services and infrastructure for our growing community that is planned, provided and managed on sound asset management principles and adopted levels of service.

Significant activities	ctivities		
Key Performance Indicator	Link to Corporate Plan	Customers	Engagement Level
Quality Management System and IS09001 certification maintained	Effective business management of infrastructure that meets our communities needs	Internal and External Stakeholders	Inform Consult

2nd Quarter Update:

- Quality Management System and associated certification has been maintained with continuous improvement being built into the system.
- New standard has a greater emphasis on risk management and identifying the relevant risk to an action to assist in determining an outcome.
 - The relevant documentation in the system has started to incorporate a risk rating.

Inform Consult
Internal and External Stakeholders
Effective business management of infrastructure that meets our communities needs
Specific actions to be listed efficiency audits

2nd Quarter Update:

- Council is in the process in establishing core elements of its asset management requirements including a revised asset register, condition profile of its assets and an advanced asset management model to allow a new capex and maintenance programs to be developed
- Council is undertaking major review of its maintenance standards to develop consistent service level standards and forward programs that achieve routine and targeted maintenance.
 - A fleet coordinator has been employed by Fleet to improve plant utilisation.
- Additional gravel resources to provide road maintenance material are being investigated
- Roadworks supervisors are being given management training through Human Resource's "Pot of Gold" package.
- Further efficiency reviews and detailed business analysis has commenced

Inform	
Internal and External Stakeholders	
Effective business management of infrastructure that meets our communities	needs
To deliver quality and reliable water and wastewater services that meet the customer service standards Compliance with treatment plant licence conditions, dam safety, public health requirements with statutory	timeframes for reporting achieved

2nd Quarter Update:

Statewide Water Information Management (SWIM) data currently being collated. Unable to assess success against CSS until regulator assesses the data submission. Wil be able to report on that by December

Updated Emergency Action Plan (EAP) for Gordonbrook Dam submitted within required timeframe and currently being assessed by regulator. Updated Drinking Water Quality Management Plan (DWQMP) also submitted on time and being assessed by Regulator

Have had an exceedance of TSS at Kingaroy Water Wastewater Treatment Plant (KWWTP) during August which was reported to Department of Environment & Heritage Protection (DEHP) as required.

DEPARTMENT: INFRASTRUCTURE

Mission: The provision of quality services and infrastructure for our growing community that is planned, provided and managed on sound asset management principles and adopted levels of service.

Significa	Significant activities		
Key Performance Indicator	Link to Corporate Plan	Customers	Engagement Level
Grants, Capital works, General works and maintenance programs 2017/18 delivered on time and within budget by 30 June 2018 Maintain asset management plans for all infrastructure assets State controlled road network on behalf of Department of Transport & Main Roads - Completion of works to specification and in accordance with the Road Maintenance Performance Contract and Transport Infrastructure Contracts	The provision of quality services and infrastructure for our growing community that is planned, provided and managed on sound asset management principles	Internal and External Stakeholders	Inform Consult
2nd Quarter Update:			
 Design and derivery of the capital works program is well advanced 			

- A SmartSheet software program is being developed to ensure that all projects are delivered by June 2018.
- The first step of developing an asset management plan for roads is to develop a reliable asset register which has commenced.

 Road Maintenance Performance Works for Department of Transport & Main Roads (DTMR) are undertaken as required by DTMR's Intervention standards. 	dertaken as required by DTMR's intervention	ı standards.
National Association of Testing Authorities (NATA) certification maintained for the Materials Laboratory		
Commence NATA certification of physical water tests at Kingaroy Water Laboratory	Effective Business Management	Internal and External Stakeholder
Compliance with DWQMP & EAs regarding sampling & analysis		

Inform Consult

Sue

2nd Quarter Update:

- NATA certification of the Materials Laboratory has been maintained with an audit being carried out at the end of FY 2016/17, with SBRC having a number of observations requiring action. This was completed within 20 business days and the accreditation certificate has been updated to remain valid.
- WWW laboratory basic physical analysis commenced, procedures being developed, Equipment purchased. Gaining NATA accreditation will take a number of years. The team will start with 6 months of data for basic physicals and gain accreditation for that and then continue moving forward through the other tests.
 - Levels of service are being drafted to determine materials testing timeframes for public and private works within the region

DEPARTMENT: INFRASTRUCTURE

Mission: The provision of quality services and infrastructure for our growing community that is planned, provided and managed on sound asset management principles and adopted levels of service.

Significant activities	fivites		
Key Performance Indicator	Link to Corporate Plan	Customers	Engagement Level
Coordinate Local Disaster Management and Recovery as required by legislation and local plans within the resources available providing the Local Disaster Coordinator from within the team	Work towards a community being prepared and resilient to natural and man-made disasters	Internal and External Stakeholders	Inform Consult Involve

2nd Quarter Update:

- The Local Disaster Management Group (LDMG) has been meeting quarterly, with the most recent meeting occurring in early September. The Local Disaster Management Plan has been updated and is currently with the group for review prior to being forwarded to Council for endorsement. Associated sub-plans are currently being administered and will also be forwarded to the group for review prior to the next meeting in December.
 - Emergency Action Plans (EAP) have been reviewed for Stanwell's referrable dams acknowledging the change in legislation in July whereby the LDMG will support Stanwell with downstream landowner notification, should the EAP be triggered by an event. Council's Gordonbrook Dam has also had its EAP reviewed, updated and subsequently forwarded to the State Government for consideration.
 - The Local Disaster Recovery Group has also been meeting quarterly to advance the respective sub groups in Human & Social Recovery, Environment, Economic & Infrastructure. Council's Business Continuity Plan has also been draffed and reviewed internally with it being forwarded to Council for endorsement.

Resolution:

Moved Cr RJ Frohloff, seconded Cr DA Potter.

That the Officer's Recommendation be adopted.

Carried 7/0 FOR VOTE - Councillors voted unanimously

4.2.2 G - 2448136 - Adoption of the Draft Corporate Plan 2018/19 to 2022/23.

Summary

Council is legislatively required under section 165 of the *Local Government Regulation 2012* to prepare a corporate plan for each period of five (5) financial years. The Local government must adopt its five (5) year corporate plan in sufficient time to allow a budget and annual operational plan, consistent with the corporate plan, to be adopted for the first financial year that is covered by the plan.

Officer's Recommendation

That Council adopt the Draft Corporate Plan 2018/19 to 2022/23 and approves release of the draft Corporate Plan for community consultation.

CORPORATE PLAN 2018/19 TO 2022/23













Our Mission South Burnett Region, working together building a strong, vibrant and safe community

ORGANSATIONAL EXCELLEN

An organisation that is characterised by effective leadership, responsible management and quality service delivery

realistic, sustainable, equitable policies and practices EXC2 Effective Corporate management

EXC1.1 - Ensure Council's financial management planning is based on

EXC1 Effective financial management

ENV1 Our region's environmental assets are promoted, protected and ENV1.1 - Protect and enhance the diverse array of Council controlled natural assets

A sustainable environment, proactively and responsibly managed in

OUR ENVISONMENT

partnership with the community for future generations

ENV2 Environmentally responsible and efficient waste management

ENV1.2 - Promote and improve Council's bio-security activities

ENV2.1 - Provide efficient and effective waste management services

EXC2.1 - Deliver governance that provides sound organisational management and complies with relevant legislation

EXC2.2 - Appropriately resource the organisation to deliver Council's strategic objectives

EXC2.3 - Deliver corporate business solutions that meet corporate and customer needs

EXC3 A skilled and sustainable workforce

EXC3.2 - Promote a 'zero harm' environment through implementation of EXC3.1 - Deliver contemporary human resource practices Council's Workplace Health Safety Plan

EXC3.3 - Foster an organisational culture which reflects our shared vision and values

EXC3.4 - Provide appropriate training to ensure a skilled workforce that meets organisational needs

EXC4.2 - Advocate Council's strategic and operational position on key EXC4.1 - Develop and maintain productive working relationships with EXC4 Effective advocacy and strategic partnerships relevant stakeholders

EXC5.1 - Develop and implement Customer Service Charter EXC5 Quality customer service issues to government sectors

EXC5.2 - Develop and implement affordable service levels

ENHANCING OUR COMMUNITY

Building a vibrant, healthy, supportive and inclusive community EC1 An informed and engaged community

EC1.1 - Develop a range of initiatives to engage and inform the community

EC2.1 - Encourage and support community organisations to enhance their EC2 Sustainable community groups

sustainability

EC3 An active, safe and healthy community EC3.1 - Facilitate the implementation of Council's Sport and Recreation

EC3.2 - Enhance community culture through the support of initiatives and the provision of community facilities

EC3.4 - Manage identified public health and environmental issues in EC3.3 - Advocate for improvements in community safety

accordance with relevant legislation

EC4.1 - Ensure the Local Disaster Management planning enables the EC4 Our community is prepared and resilient to disasters community to be prepared for, respond to and recover from disasters

GROWTH AND OPPORTUNITY

A strong and sustainable regional economy supported by diverse sectors and innovative planning mechanisms

GO1.1 - Implement the Council's Economic Development Strategy GO1 A strong and sustainable regional econo

GO2.1 - Implement Council's planning scheme to support sustainable development of GO2 Balanced development that preserves and enhances our region business, industry and community liveability

GO3.1 - Promote and support the development of the South Burnett as a premier GO3 The South Burnett is a recognised tourism destination

tourist destination

NFRASTRUCTURE

The provision of quality services and infrastructure for our community that is planned, provided and managed on sound asset management

INF1 Infrastructure that meets our communities needs

INF1.2 - Provide & maintain financially sustainable utility infrastructure in accordance with asset management practices INF1.1 - Provide & maintain road infrastructure in accordance with sustainable asset management practices

INF1.3 - Provide & maintain other Council owned infrastructure to meet community needs in accordance with asset management practices

Our Values

ACHIEVE = Accountability, Community, Harmony, Innovation, Ethical Conduct, Vision, Excellence

Resolution:

Moved Cr DA Potter, seconded Cr RLA Heit.

That the Officer's Recommendation be adopted.

Carried 7/0 FOR VOTE - Councillors voted unanimously

5. Portfolio - Roads & Drainage

5.1 Roads & Drainage Portfolio Report

Summary

Cr Jones presented his Roads & Drainage Portfolio Report to Council.

Officer's Recommendation

That Cr Jones's Roads & Drainage Portfolio Report to Council be received.

Resolution:

Moved Cr GA Jones, seconded Cr TW Fleischfresser.

That Cr Jones's Roads & Drainage Portfolio Report to Council be received.

Construction Crews - January Works

Corndale Road, Memerambi R2R - Widen and Overlay

- Final Bitumen seal is completed
- Line marking is now programmed to be completed this month

Kumbia - Road, Kumbia - Widen and Overlay

- Was shut down prior to Christmas so the crew could concentrate on completing the Kumbia School Project
- Work has recommenced with the final gravel layer being placed
- Bitumen is programmed for the end of January

Bell St. Kumbia

- Upgrade Children Crossing & Widening of Bell Street
- Roadworks have been completed with the concrete footpath and signage due to be completed by19th January

Old Rifle Range Road, Nanango – Widen & Overlay

- Work commenced on Monday 8 January and is expected to be completed by late March, early April
- Clearing, earthworks and drainage are being undertaken

Cairns St, Nanango – Concrete Footpath

- Works re-commenced on Monday 8 January 2018
- Works are being undertaken in front of the school to ensure this is finished before school start back

Once this is done works will be completed between Drayton Street and Elk St

Kent St, Wondai

- Upgrade the Children Crossing and Bus Set Down area adjacent the Wondai State School
- · Programmed to commence this month

Wattlecamp Road, Wattlecamp - Widen & Overlay

- Commenced on December 18th 2017 and will recommence on Monday 15th January
- Clearing, earthworks and drainage works are being undertaken

Note - Wattlecamp Rd works have commenced while waiting for Cultural Heritage inspections and approvals to be resolved on Memerambi Barkers Ck. Road.

Completed - December Works

- Corndale Road Widen and Overlay
- J Hunters Rd Grade and Re-sheet

Blackbutt and Taromeo-Benarkin area -Grader Maintenance:

- Ulampa Rd
- Googa Creek Rd
- Pamela Drive

Maintenance Crews - Works Planned for January

 Significant clean up works following Boxing Day Storm Event (Tree removal, road surfacing and drain clearing).

Maintenance Grading:

- Boonenne Ellesmere Road
- Boonenne Road, including TC Debbie Repairs
- · Pedersens Road , Dangore including TC Debbie repairs
- Smith Road, Booie
- Mt McEuan Road
- Boondooma dam roads maintenance.
- (Melrose Rd /Hunters Rd have been postponed until February due to the storm)

W4Q - Resheeting

- Weens Road
- Wicks Road
- Redvale Road
- Bullcamp Runnymede Road, Bullcamp
- Parker Road, Ellesmere Drainage works

Completed - December works

Grader maintenance

- Manumbar Road, Glan Devon
- McNamara Road, Nanango
- Swenson Road, Hodgleigh
- Recreation Drive, Wooroolin
- Mt Hope Road, Booie

- Boondooma Dam
- General Maintenance works

W4Q

Markwell & Mant Street – W4Q Drainage works

Capital Works

- Runnymede Road Capital Drainage works (culvert extensions)
- Rodney Street, Proston Construct footpath & disability parking bay (linemarking to come)
- Lamb Street Pram Ramp

RMPC - Ongoing

D'Aguilar Hwy - Contracted Works

- Silting & drainage works adjacent to overtaking lane Coolabunia done
- Pavement repairs Coolabunia area/ Somerfield Lane?
- Maidenwell Bunya Mountains Road formation grade done

Byee Rd - Contracted Works

· Stabilising reseal prep ongoing

Reseals

Council roads reseal program is complete, linemarking will follow asap.

Slashing

- All available slashers including contractors working under the Maintenance Supervisors control.
- TMR roads ongoing

Carried 7/0 FOR VOTE - Councillors voted unanimously

- 6. Portfolio Community, Arts, Tourism and Health Services
- 6.1 Community, Arts, Tourism and Health Services Portfolio Report

Summary

Cr Potter presented her Community, Arts, Tourism and Health Services Portfolio Report to Council.

Officer's Recommendation

That Cr Potter's Community, Arts, Tourism and Health Services Portfolio Report to Council be received.

Resolution:

Moved Cr DA Potter, seconded Cr GA Jones.

That Cr Potter's Community, Arts, Tourism and Health Services Portfolio Report to Council be received.

Community:

South Burnett Libraries

During January and February a peer educator from Queensland's Council on the Ageing (COTA) will visit a number of South Burnett Libraries to host community education sessions about Enduring Powers of Attorney. If you or someone you know have ever wondered why you would need an Enduring Power of Attorney, these sessions provide information, resources and ideas to support people in thinking through important decisions. Who you would trust with your health, your money and decisions about your life?

Although these sessions are aimed at seniors, all members of the community are welcome to attend. Session locations and times are as follows:

- Kingaroy Library, Thursday January 25 at 10.00am
- Nanango Library, Thursday January 25 at 2.00pm
- Murgon Library, Thursday February 1 at 10.00am
- Wondai Library, Thursday February 1 at 2.00pm

The Summer Reading Club (SRC) is a free, interactive holiday program run each year by South Burnett Libraries in partnership with the State Library of Queensland. As part of the program, library staff have prepared and distributed Summer Reading Club packs to young members of our community aged 0-17. These packs include SRC merchandise and an activity booklet, along with a reading log to ensure all of the hours spent reading during the school holidays are captured. To complement this year's theme "Game on" libraries across the region have hosted school holiday activities including DIY board game creations and break up parties with games and crafts. Information about upcoming SRC break up parties is available through the library website.

Community Grants Program

Christmas is always a very busy time for Council providing in-kind sponsorship to not-for-profit community organisations who run carols and carnivals. This past Christmas, Council provided in-kind support to the Kingaroy Christmas Carnival, the Wondai Christmas Eve Fair, the Murgon Christmas Carnival and Wondai Baptist Church Combined Church Services.

The Regional Arts Development Fund for 2016-17 has now been reported as required by Arts Queensland. During 2016-17, Council provided funding to:

- Blackbutt Art Gallery for an Acrylic Workshop \$1,500
- Blackbutt Singers for the ANCA Choralfest \$575
- Kingaroy Concerned Citizens Group for 385 Alive Project \$3,450
- South Burnett Community Orchestra for the South Burnett Woodwind Ensemble Development Project \$1,350
- Jumping Ants Arts Inc for "Connecting the Elements Heat, water, fire" \$5,700
- Barambah Branch Photographers for "Faces of the South Burnett" Exhibition -\$340; and
- South Burnett Woodcrafters Inc for Box Making and Embellishment \$1,490

The next round of funding under the Community Grants Program will open 1 February closing 27 February. I would like to encourage not-for-profit community groups to apply for projects, activities and events for which they would like Council support.

Tourism

The next South Burnett Unpacked tourism industry networking event will be held 20 February at the Bunya Mountains. Operators located at the Bunya Mountains and surrounds are invited to make presentations showcasing the destination. Blackbutt Visitor Information Centre is taking the opportunity to use this day as a volunteer familiarisation with all volunteers encouraged to attend.

Industry feedback from the November South Burnett Unpacked has been collated, comments included:

- Discover South Burnett should be the Regional Flavours brand rather than South Burnett Directions,
- change accommodation rates at the 2 dams for low season 50% off,
- develop a water park similar to what's on offer at Bli Bli,
- wineries to link up together as a region and run wine tours,
- increase promotion,
- develop tourism centre for peanuts,
- PCYC Murgon to increase activities,
- paddock to plate festival,
- events to communicate who runs them,
- best burger competition,
- PCA run tours

Further attendee feedback will be included in the Economic Development quarterly report.

RACQ Road Ahead media familiarisation will be in region early March, the focus of this article will be a family weekend in the South Burnett.

The Drive Inland Promotion Association is working with QORF (Queensland Outdoor Recreation Federation) to share links to the South Burnett and other regions along the Australia's Country Way and other highway routes. Staff are working to provide updated information, links and improved YouTube content for this project.

Discover South Burnett website is in the process of review and update with the tourism website taking on a seasonal look and feel.

Council is participating in a campaign to encourage people into the Visitor Information Centre Network which includes:

- participation in the town proud feature,
- South Burnett Rewards check in to each of the 5 Visitor Information Centres within 12 months to be rewarded (locals and visitors),
- increased volunteer engagement focus for 2018,
- invitation for locals and visitors to share content Like and follow Discover South Burnett on Facebook and Instagram and #discoversouthburnett in photos.

Health

Council continues to monitor Aedes egypti mosquito breeding within the South Burnet. It is important for residents to continue to help assist the control of this mosquito, particularly around their own homes by making sure that:

- Any containers (e.g. pot plant bases, tins, tyres, jars, toys, bird baths, fish ponds and ornamental ponds) that could hold or pond water are emptied out and cleaned in order to eliminate the potential for mosquito breeding areas.
- You clean out the leaves and other debris from your roof gutters.
- Your rainwater tank and any water wells need to be screened with wire gauze, no coarser than 1mm mesh.
- Your swimming pool is suitably chlorinated and the pool pump is operated regularly.

Human & Social Recovery

As mentioned by the Mayor, parts of our region have been significantly impacted by severe storms particularly a strip from Kumbia through the north of the region such Mondure/Wheatlands areas. These property owners have experienced and continue to experience the devastation of both physical and financial loss. It is more than simply the replacement of what has been destroyed and the rehabilitation of those affected. It involves all aspects of our community working together to return the community to normality and to improve the resilience of our community. To this end Council has activated the Local Recovery Human & Social / Economic Sub-Groups to work with

our community and local service providers. As Chair of the Human & Social Recovery Sub-Group, we will continue to monitor the need for support from our community and coordinate responses.

Carried 7/0 FOR VOTE - Councillors voted unanimously

- 7. Portfolio Planning & Property
- 7.1 Planning and Property Portfolio Report

No Report

- 8. Portfolio Water, Waste Water, Waste Management, Sport & Recreation
- 8.1 Water, Waste Water, Waste Management, Sport & Recreation Portfolio Report

Summary

Cr Frohloff presented her Water, Waste Water, Waste Management, Sport & Recreation Portfolio Report

Officer's Recommendation

That Cr Frohloff's Water, Waste Water, Waste Management, Sport & Recreation Portfolio Report to Council be received.

Resolution:

Moved Cr RJ Frohloff, seconded Cr TW Fleischfresser.

That Cr Frohloff's Water, Waste Water, Waste Management, Sport & Recreation Portfolio Report to Council be received.

Boxing Day Storm

The Boxing Day storm created many issues for the water supply in the Kingaroy Town area. The severe storm disrupted power supplies to the Water Treatment Plant as well as key pump stations within Kingaroy. Thanks to Ergon's response and repairs to the damaged lines and transformers affecting the power supply, as well as reduced consumption within the town, water supply was able to be maintained within the town area.

Storm damage also affected water supply infrastructure in Murgon, Proston and Yallakool. All of the damage has now been repaired.

Dam Levels

Unfortunately the two (2) main water supply dams have yet to receive any significant inflows with Boondooma Dam remaining around 45% capacity and Bjelke-Petersen rising slightly to 19% capacity. With this in mind, water restrictions within all town water supplies in the South Burnett Region will remain at Level 3 restriction levels until significant inflows to these two dams are received.

Carried 7/0 FOR VOTE - Councillors voted unanimously

8.2 Water & Waste Water (W&WW)

Officer's Reports

No Report.

8.3 Waste Management (WM)

Officer's Reports

8.3.1 WM - 2449210 - Proposing to Make Local Law No.6 (Waste Management) 2018

Summary

The State Government has established sunset expiry clauses for Section 7 of the *Waste Reduction* and *Recycling Regulation 2011* and Chapter 5A of the *Environmental Protection Regulation 2008*. These previously long standing provisions are planned to expire 1 July 2018.

In order for Local Governments to keep these essential provisions it has now become necessary for all Queensland Councils to adopt a Waste Management Local Law incorporating these to expire provisions.

Officer's Recommendation

- 1. Council resolves to propose to make Local Law No. 6 (Waste Management) 2018.
- 2. Council resolves, pursuant to section 257 of the *Local Government Act 2009* ("the Act"), to delegate to the Chief Executive Officer of Council its powers under section 38 of the Act and section 15 of the *Local Government Regulation 2012* to decide—
 - (a) how the public interest test of the local law (listed below) is to be conducted; and
 - (b) the matters with which the public interest test report in relation to the local law (listed below) must deal; and
 - (c) the consultation process for the public interest test and how the process is to be used in the public interest test.

Local Law No. 6 (Waste Management) 2018

Contents

Part 1	Preliminary	2
	1 Short title	2
	2 Purpose and how it is to be achieved	2
	3 Definitions	2
	4 Relationship to other laws	2
Part 2	Waste management	2
	Division 1 Designation of areas for general or green waste collection	2
	5 Designation of areas	2
	Division 2 General waste	3
	Subdivision 1 Storage of general waste	3
	6 Owner or occupier of premises to supply waste containers	3
	7 Requirements for storing general waste in waste containers	4
	8 General requirements for keeping waste containers at serviced premis	es5
	9 Other requirements for storing general waste at particular serviced pre	mises
	Subdivision 2 Removal of general waste	6
	10 Local government may give notice about removal of general waste	6
	11 Depositing or disposal of general waste from premises other than serv premises	
	Division 3 Storage and treatment of industrial waste	8
	12 Requirements for storing industrial waste	8
	13 Requirement to treat industrial waste for disposal	8
Part 3	Waste receival and disposal	9
	14 Unlawful disposal of waste at waste facility	9
	15 Restrictions on burning waste at waste facility	10
	16 Restrictions on use of waste facility	10
	17 Person to comply with directions and give information	10
Part 4	Subordinate local laws	11
	18 Subordinate local laws	11
Part 5	Transitional provisions	12
	19 Continuation of chapter 5A requirements	12
Schedule	Dictionary	13

Preliminary

1 Short title

Part 1

This local law may be cited as Local Law No. 6 (Waste Management) 2018.

2 Purpose and how it is to be achieved

The purpose of this local law is to protect the public health, safety and amenity related to waste management by—

- (a) regulating the storage, servicing and removal of waste; and
- (b) regulating the disposal of waste at waste facilities; and
- (c) ensuring that an act or omission does not result in-
 - (i) harm to human health or safety or personal injury; or
 - (ii) property damage or loss of amenity; or
 - (iii) environmental harm or environmental nuisance.

3 Definitions

The dictionary in the Schedule (Dictionary) of this local law defines the particular words used in this local law.

4 Relationship to other laws

- (1) This local law is—
 - in addition to and does not derogate from laws about the management of waste; and
 - (b) to be read with Local Law No. 1 (Administration) 2011.
- (2) For the purposes of *Environmental Protection Regulation 2008*, section 81ZC, this local law replaces *Environmental Protection Regulation 2008*, chapter 5A (Waste management by local governments).

Part 2 Waste management

Division 1 Designation of areas for general or green waste collection

5 Designation of areas

2

The local government may-

- (a) by resolution, designate areas within its local government area in which the local government may conduct general waste or green waste collection; and
- decide the frequency of general waste or green waste collection in the designated areas.

Division 2 General waste

Subdivision 1 Storage of general waste

6 Owner or occupier of premises to supply waste containers

- (1) The owner or occupier of premises must—
 - (a) subject to subsection (2), supply standard general waste containers at the premises as—
 - are necessary to contain the general waste produced at the premises; or
 - (ii) are prescribed by subordinate local law; or
 - (b) supply at the premises, waste containers, other than standard general waste containers, as—
 - if required by the local government are necessary to contain the general waste produced at the premises; or
 - (ii) are prescribed by subordinate local law.

Examples of ways the local government may require waste containers for paragraph I(b)(i)—

by a resolution of the local government or a development approval for the premises

Maximum penalty — 20 penalty units.

- (2) However, subsection (1)(a) does not apply if the local government supplies to the premises the number of standard general waste containers the local government reasonably considers is required at the premises.
- (3) If the local government supplies a standard general waste container to premises under subsection (2), the reasonable cost of supplying the container is a debt payable by the owner or occupier of the premises to the local government.
- (4) However, subsection (3) does not prevent the local government from supplying a standard general waste container to premises without cost to the owner or occupier of the premises.

2

7 Requirements for storing general waste in waste containers

- (1) The occupier of premises must—
 - store general waste produced as a result of the ordinary use or occupation of the premises in—
 - (i) a standard general waste container; or
 - (ii) if another type of waste container is prescribed by subordinate local law the other type of container; and
 - (b) keep each waste container clean and in good repair; and
 - (c) ensure that each waste container is securely covered, except when the waste is being placed in, or removed from, the container or the container is being cleaned.

Maximum penalty — 20 penalty units.

- (2) A person must not—
 - (a) place any of the following in a waste container—
 - a liquid, semi-liquid or moist substance, unless the substance is securely wrapped or contained to prevent the substance leaking from the wrapper or container; or
 - (ii) material that is smouldering or aflame; or
 - (iii) matter or a thing that is alive; or
 - (iv) a thing stated in a subordinate local law; or
 - remove or disturb the cover of a waste container, except when placing waste in or cleaning the container; or
 - use or damage a waste container so that it is not weatherproof or serviceable or cannot be securely covered; or
 - (d) disturb or otherwise interfere with the contents of a waste container.

Maximum penalty — 20 penalty units.

(3) The occupier of the premises must not allow a person to place a thing in a waste container in contravention of subsection (2)(a).

Maximum penalty — 20 penalty units.

(4) It is a defence in a proceeding against a person for an offence under subsection (3) for the person to prove the contravention was due to causes over which the person had no control.

8 General requirements for keeping waste containers at serviced premises

- (1) Subject to subsection (2), the occupier of serviced premises must ensure that a waste container supplied for the premises is kept—
 - (a) if the local government requires the container to be kept at a
 particular place at the premises at the place (the waste container
 storage place); or

Examples of ways the local government may require waste containers to be kept at a particular place —

by a resolution of the local government or a development approval for the premises

- (b) if a subordinate local law requires the container to be kept at a particular place at the premises — at the place (also a waste container storage place); or
- (c) if paragraphs (a) and (b) do not apply at ground level close to the rear alignment of a building at the premises.

Maximum penalty — 20 penalty units.

- (2) Subsection (1) does not prevent the occupier of the serviced premises from placing a waste container in a place outside the premises for the collection of general waste from the container, if—
 - (a) the local government has arranged to collect waste from the container at the place; and
 - (b) the container is in the place for no longer than—
 - the period, if any, allowed under a local law of the local government; or
 - 24 hours before or after the scheduled collection day for the collection of the waste in the container.

Example of a place outside serviced premises-

the kerb adjacent to the serviced premises

(3) If the local government has arranged for the collection of general waste from a waste container at serviced premises, the occupier of the premises must ensure there is unobstructed access to the container for removal of the waste.

Maximum penalty for subsection (3) — 20 penalty units.

(4) It is a defence in the proceeding against a person for an offence under subsection (3) for the person to prove the contravention was due to causes over which the person had no control.

6

9 Other requirements for storing general waste at particular serviced premises

- (1) This section applies to any of the following persons (each a *prescribed person*) for serviced premises, other than a single detached dwelling—
 - (a) the owner or occupier of the premises;
 - (b) if a prescribed ERA is carried out at the premises the holder of the environmental authority for the prescribed ERA.
- (2) The prescribed person must ensure that the waste container storage place for the premises is supplied with—
 - (a) if required by the local government each of the following—
 - (i) either-
 - (A) an elevated stand at a level required by the local government for holding all waste containers; or
 - (B) an imperviously paved area, drained as required by the local government, where all waste containers can be placed;
 - (ii) a hose cock and hose in the vicinity of the stand or paved area;
 - (iii) a suitable enclosure for the area where the waste containers are kept; and

Examples of ways the local government may require a prescribed person to comply with subsection (2)(a) —

by a resolution of the local government or a development approval for the premises

(b) if a requirement is prescribed by subordinate local law — facilities and structures for the placement, storage and cleaning of waste containers as prescribed by subordinate local law.

Maximum penalty for subsection (2) — 20 penalty units.

Subdivision 2 Removal of general waste

10 Local government may give notice about removal of general waste

- (1) This section applies where the local government has arranged for the removal of general waste produced at a premises.
- (2) The local government may give the occupier of the premises a written notice stating—

- 7
- (a) the days (each a *scheduled collection day*) on which the waste is to be collected; and
- (b) the location (collection location) where the waste container is to be placed for collection of the waste; and
- (c) the time by which the waste container is to be placed in the collection location for collection of the waste; and
- (d) the time by which the waste container is to be removed from the collection location.

11 Depositing or disposal of general waste from premises other than serviced premises

- This section applies if general waste is produced at a premises, other than serviced premises.
- (2) The local government may—
 - give a written approval to the owner or occupier of the premises for depositing or disposing of the waste; and
 - (b) impose conditions on the approval, including, for example, conditions about—
 - (i) the place for depositing or disposing of the waste; or
 - (ii) the method of depositing or disposing of the waste.
- (3) A person must not deposit or dispose of the waste unless the person deposits or disposes of the waste—
 - (a) at a waste facility in accordance with part 3; or
 - (b) in accordance with—
 - (i) an approval under subsection (2) for disposal of the waste;
 - (ii) if the approval has been given on conditions the conditions of the approval.

Maximum penalty for subsection (3) — 20 penalty units.

Division 3 Storage and treatment of industrial waste

12 Requirements for storing industrial waste

- (1) The occupier of premises where there is industrial waste must—
 - (a) if required by the local government—
 - supply at the premises the number of industrial waste containers required by the local government for storing the waste at the premises safely, efficiently and without causing a nuisance; and
 - (ii) keep the waste containers at the particular place at the premises required by the local government; and
 - (iii) keep each waste container clean and in good repair; and

Examples of ways the local government may require compliance with subsection 1(a) —

by a resolution of the local government or a development approval for the premises

- (b) if a requirement is prescribed by subordinate local law comply with each requirement prescribed by subordinate local law, about each of the following—
 - the supply at the premises of industrial waste containers for storing the waste at the premises;
 - keeping the waste containers at a particular place at the premises;
 - (iii) keeping each waste container clean and in good repair.

Maximum penalty — 20 penalty units.

- (2) The local government may supply industrial waste containers at the premises if the occupier does not supply at the premises the number of industrial waste containers which are—
 - (a) required by the local government under subsection (1)(a); or
 - (b) prescribed by subordinate local law under subsection (1)(b).
- (3) If the local government supplies an industrial waste container to premises under subsection (2), the reasonable cost of supplying the container is a debt payable by the occupier of the premises to the local government.

13 Requirement to treat industrial waste for disposal

The occupier of premises where there is industrial waste must—

(a) if required by the local government, treat the waste to a standard approved by the local government—

- (i) for disposal of the waste at a waste facility; or
- (ii) for transport to, and disposal of the waste at, a waste facility;and

Examples of ways the local government may require an occupier to treat industrial waste for disposal—

by a resolution of the local government or a development approval for the premises

- (b) comply with requirements, as prescribed by subordinate local law, about the treatment of industrial waste—
 - (i) for disposal of the waste at a waste facility; and
 - (ii) for transport to, and disposal of the waste at, a waste facility.

Maximum penalty — 40 penalty units.

Part 3 Waste receival and disposal

14 Unlawful disposal of waste at waste facility

- (1) A person must not deposit the following waste at a waste facility—
 - (a) liquid or semiliquid waste;
 - (b) hot ash;
 - (c) material that is smouldering or aflame;
 - (d) material that can spontaneously combust;
 - (e) material containing a substance that may be harmful to persons or property because, if it reacts with air or water, it may produce toxic gases or become corrosive or explosive;
 - (f) an explosive;
 - ammunition, other than ammunition that no longer contains explosives, pyrotechnics or propellants apart from trace residues that are no longer capable of supporting combustion or an explosive reaction;
 - (h) waste prescribed by subordinate local law.

Maximum penalty - 20 penalty units.

- (2) Subsection (1) does not apply to waste deposited with the consent of—
 - (a) the person who—
 - (v) is the registered suitable operator for the facility; or
 - (vi) holds an environmental authority for the facility; or

10

(b) the person in charge of the facility.

15 Restrictions on burning waste at waste facility

A person must not set fire to, or burn, waste at a waste facility other than-

- (a) under an environmental authority; or
- (b) under a development condition of a development approval; or
- (c) under the Fire and Emergency Services Act 1990.

Maximum penalty — 20 penalty units.

16 Restrictions on use of waste facility

- A person must not, without the consent of a waste facility's owner or operator—
 - (a) enter the facility other than to deposit waste; or
 - (b) remain on the facility after depositing waste; or
 - (c) interfere with waste at, or remove waste from, the facility.

Maximum penalty — 10 penalty units.

- (2) Subsection (1) does not apply to—
 - (a) the facility's owner or operator; or
 - (b) an authorised person; or
 - a person who acquires from a waste facility, with the consent of the local government—
 - (i) recyclable waste, for example, mulch or green waste; or
 - (ii) 1 or more items of waste which are made available for sale or disposal by the local government, for example, at a "tip shop".

17 Person to comply with directions and give information

- This section applies to a person who transports waste to a waste facility.
- (2) The person must—
 - (a) comply with all relevant and reasonable directions contained in any sign displayed at the facility by a facility person; and
 - (b) comply with all reasonable instructions about dealing with the waste at the waste facility which are given by—
 - (i) the person in charge of the facility; or

11

- (ii) a facility person; and
- (c) if asked by a facility person give information to the facility person about the type and amount of waste being delivered to the facility; and
- (d) if asked by a facility person give information to the facility person that provides satisfactory evidence of the identity and residential address of the person.

Maximum penalty — 10 penalty units.

- (3) In this section, for a waste facility, facility person means each of the following—
 - (a) the operator of the waste facility;
 - (b) the owner of the waste facility;
 - (c) the local government.

Part 4 Subordinate local laws

18 Subordinate local laws

The local government may, by subordinate local law, specify—

- (a) a thing that is specified to be waste pursuant to the Schedule (Dictionary) of this local law; and
- requirements about the necessity to supply standard general waste containers at premises under section 6(1)(a); and
- (c) requirements about the supply at premises of waste containers, other than standard general waste containers, to contain the general waste produced at the premises under section 6(1)(b); and
- (d) another type of waste container for the storage of general waste produced as a result of the ordinary use or occupation of premises under section 7(1); and
- (e) a thing that a person must not place in a waste container under section 7(2); and
- requirements about the keeping of the waste container supplied for premises at a particular place at the premises under section 8(1)(b);
 and
- requirements about the supply of facilities and structures for the placement, storage and cleaning of waste containers under section 9(2)(b); and

- (h) requirements about the supply at premises of industrial waste containers for storing industrial waste at the premises and other requirements about waste containers for the storage of industrial waste under section 12(1)(b); and
- requirements about the treatment of industrial waste under section 13(b); and
- (j) waste that a person must not deposit at a waste facility under section 14(1).

Part 5 Transitional provisions

19 Continuation of chapter 5A requirements

- (1) This section applies if a provision of *Environmental Protection Regulation 2008*, chapter 5A (Waste management by local governments), is replaced by a provision of this local law.
- (2) In this section, *prescribed provision* means a provision of *Environmental Protection Regulation 2008*, chapter 5A (Waste management by local governments) which is replaced by a provision of this local law.
- (3) If the local government has made a requirement under a prescribed provision prior to the commencement of this local law, the requirement applies for the provision of this local law which replaced the prescribed provision from the commencement of this local law.

Example —

The local government may require that a waste container supplied for serviced premises be kept at a particular place at the premises by development approval for the premises under *Environmental Protection Regulation 2008*, section 81ZH(1). *Environmental Protection Regulation 2008*, section 81ZH(1) is a prescribed provision which is replaced by section 8 (General requirements for keeping waste containers at serviced premises). A requirement under the prescribed provision made prior to the commencement of this local law would apply for section 8 of this local law from the commencement of this local law.

Schedule Dictionary

section 3

authorised person means a person appointed by the chief executive officer of the local government, pursuant to Local Government Act 2009, section 202, to exercise the powers of an authorised person under this local law.

collection location means a place at, or adjacent to, premises at which a standard general waste container associated with the premises can be easily accessed by a general waste collection vehicle without causing obstruction.

commercial premises means any of the following types of premises—

- (a) a hotel, motel, caravan park, cafe, food store or canteen;
- (b) an assembly building, institutional building, kindergarten, child minding centre, school or other building used for education;
- (c) premises where a sport or game is ordinarily played in public;
- (d) an exhibition ground, show ground or racecourse;
- (e) an office, shop or other premises where business or work, other than a manufacturing process, is carried out.

commercial waste means waste, other than green waste, recyclable waste, interceptor waste or waste discharged to a sewer, produced as a result of the ordinary use or occupation of commercial premises.

development approval has the meaning given in the Planning Act 2016.

domestic premises means any of the following types of premises—

- (a) a single unit private dwelling;
- (b) premises containing 2 or more separate flats, apartments or other dwelling units;
- (c) a boarding house, hostel, lodging house or guest house.

domestic waste means waste, other than domestic clean-up waste, green waste, recyclable waste, interceptor waste or waste discharged to a sewer, produced as a result of the ordinary use or occupation of domestic premises.

environmental authority has the meaning given in the Environmental Protection Act 1994.

environmental harm has the meaning given in the Environmental Protection Act 1994.

14

environmental nuisance has the meaning given in the Environmental Protection Act 1994.

general waste means-

- (a) waste other than regulated waste; and
- (b) for part 2, any of the following—
 - (i) commercial waste;
 - (ii) domestic waste;
 - (iii) recyclable waste.

green waste means grass cuttings, trees, bushes, shrubs, loppings of trees, bushes or shrubs, or similar matter produced as a result of the ordinary use or occupation of premises.

industrial waste means-

- (a) interceptor waste; or
- (b) waste other than the following-
 - (i) commercial waste;
 - (ii) domestic clean-up waste;
 - (iii) domestic waste;
 - (iv) green waste;
 - (v) recyclable interceptor waste;
 - (vi) recyclable waste;
 - (vii) waste discharged to a sewer.

industrial waste container means a container of a type approved by the local government for storing industrial waste at premises in the local government's area.

interceptor means a device used to intercept a substance in sewage, waste water or trade waste and prevent its discharge into a sewer, septic tank, waste water disposal system or other treatment device.

Examples of interceptors-

- neutralising interceptors for neutralising acidic and alkaline substances
- grease interceptors for collecting and solidifying fat, grease and similar matter
- oil interceptors for collecting oil and petroleum products

silt interceptors for collecting soil, sand, gravel and other sedimentary solids

interceptor waste means matter, other than recyclable interceptor waste, intercepted by, and held in, an interceptor.

manufacturing process means a handicraft or other process relating to adapting, altering, assembling, cleaning, finishing, making, ornamenting, preparing, renovating, repairing, washing, or wrecking goods for trade, sale or gain or otherwise in connection with a business.

occupier of premises means the person who has the control or management of the premises.

owner of premises means the person for the time being entitled to receive the rent for the premises or would be entitled to receive the rent for it if it were let to a tenant at a rent.

premises includes domestic premises, government premises, industrial premises and commercial premises.

prescribed ERA has the meaning given in the Environmental Protection Act 1994.

prescribed person see section 9(1).

recyclable interceptor waste means matter that is, or is intended to be, removed from a grease interceptor and taken elsewhere for processing into a non-toxic, non-hazardous and usable substance for sale.

recyclable waste, means clean and inoffensive waste that is declared by the local government to be recyclable waste for the area of the local government.

Examples of waste that may be declared to be recyclable waste-

glass bottles, plastic containers, paper, cardboard, steel and aluminium cans, and green waste

regulated waste has the meaning given in the Environmental Protection Regulation 2008.

scheduled collection day see section 10(2).

serviced premises means-

- (a) premises which are in an area designated by the local government as an area in which the local government may conduct general waste collection under—
 - Waste Reduction and Recycling Regulation 2011, section 7;
 or
 - (ii) section 5; and

16

(b) premises for which the local government has required the owner or occupier of the premises to arrange for removal of general waste from the premises.

standard general waste container-

- (a) means a container of a type approved by the local government for storing domestic waste, commercial waste or recyclable waste at premises in the local government's area; and
- (b) for the avoidance of doubt, includes 1 or more containers each of which is approved by the local government for storing, at premises in the local government's area—
 - (i) 1 or more or multiple types of commercial waste; or
 - (ii) 1 or more or multiple types of recyclable waste.

Example for paragraph (b)-

The local government may approve 1 container for storing recyclable waste which is green waste and 1 container for storing recyclable waste other than green waste.

waste, has the meaning given in the Environmental Protection Act 1994, and includes any thing that is specified to be waste under a subordinate local law.

waste container storage place see section 8(1).

waste facility-

- for part 2, means a facility for the recycling, reprocessing, treatment, storage, incineration, conversion to energy or disposal of waste; and
- (b) for part 3, means a facility for the recycling, reprocessing, treatment, storage, incineration, conversion to energy or disposal of waste, but only if the local government is the lessee, occupier, operator or owner of the facility.

This and the preceding 15 pages bearing my initials is a certified copy of Local Law No. 6 (Waste Management) 2018 made in accordance with the provisions of the Local Government Act 2009 by South Burnett Regional Council by resolution dated the day of 2018.

Chief Executive Officer

660850 1

Resolution:

Moved Cr RJ Frohloff, seconded Cr DA Potter.

That the Officer's Recommendation be adopted.

Carried 7/0 FOR VOTE - Councillors voted unanimously

- 9. Portfolio Natural Resource Management, Parks and Indigenous Affairs
- 9.1 Natural Resource Management, Parks and Indigenous Affairs Portfolio Report

Summary

Cr Duff presented her Natural Resource Management, Parks and Indigenous Affairs Portfolio Report to Council.

Officer's Recommendation

That Cr Duff's Natural Resource Management, Parks and Indigenous Affairs Portfolio Report to Council be received.

Resolution:

Moved Cr KA Duff, seconded Cr GA Jones.

That Cr Duff's Natural Resource Management, Parks and Indigenous Affairs Portfolio Report to Council be received.

Works for Queensland Update (W4Q)

Boondooma DAM

New stairs leading from 5 Villas down to the boat ramp were completed just in time for the Christmas and New Year periods.

Parks & Gardens

Kingaroy

There has been ongoing mowing/weeding, gardening and maintenance throughout all areas. Parks & Garden staff are working hard to attend and complete Customer Requests (blocked toilets, overgrown/fallen down trees, graffiti/vandalism, etc.) Staff were on standby awaiting directions from Management regarding the State Funeral of Lady Flo, with staff attending to the Kingaroy Forecourt mowing and watering of the grounds to keep it tidy ready for the officials and funeral attendees.

Staff have now been put back on mowers and storm clean up after the winds and rain received in our surrounding areas, especially Kumbia. Staff have also been busy attending to customer requests and tree inspections and park maintenance through January.

Proston & Dams

Mowing maintenance has been high on the schedule with the increase in visitors to our caravan parks and dams during the school holidays.

Murgon & Wondai

December was busy with getting ready for Christmas.

- All the parks and main areas were mowed and whipper snipped in both Murgon and Wondai before the break.
- Spray program in both Murgon and Wondai is continuing with the focus on bindies.
- The small train and carriage has been installed at the Wondai Art gallery. Looks great next to the emu statue.
- There is a focus on keeping the rail trail tidy through the towns with spraying and mowing.

Nanango & Blackbutt

Over Christmas the focus has been on mowing high use public areas and preparations for the New Year Mardi Gras. With staff taking their annual leave to be with family and friends and returning in early January the focus was on mowing onto all approaches/entrances to both towns. Coming into January 80% of all town mowing has been completed with water infrastructure next on the list.

All customer requests that have come through regarding the storm clean-up have now been completed and cemeteries in both towns have now been mowed and tidied.

Blackbutt town gardens tidy-up and removal of old plants has been completed. Benarkin work has commenced with mowing to follow and mowing of the remaining low-traffic parks in Nanango to be completed by mid-January.

During the month of December Nanango had labour hire staff under CTC commence work with Council Parks & Gardens, helping with mowing of the parks, customer requests and storm cleanup. This is set to finish up in mid-January.

Capital Work Project in Les Muller Park (Blackbutt) with the removal of old Rubber Softfall and installation of new Takura Bark Softfall commenced in December with completion in the first weeks of January.

Carried 7/0 FOR VOTE - Councillors voted unanimously

9.2 Natural Resource Management & Parks (NRM&P)

Officer's Reports

9.2.1 NRM&P - 2449141 - Request from Wooroolin Lions Club to erect a shed structure to showcase a historical peanut thrasher and to relocate the original Wooroolin Train Station from the Wooroolin Sportsground to Dalton Park in Wooroolin

Summary

The Wooroolin Lions Club has received a grant from the Gambling Community Benefit Fund (GCBF) to:-

- 1. erect a shed structure to showcase a historical peanut thrasher; and
- 2. relocate the original Wooroolin Train Station from the Wooroolin Sportsground back up to Dalton Park (ex-rail corridor) in Wooroolin.

Council currently hold a Sub Lease from the Department of Transport & Main Roads over the park area (ex-rail corridor). A sub-sublease or licence to occupy over the area will be required with approval from the Department of Main Roads necessary for Council to grant the subtenancy. A licence to occupy would be the appropriate tenancy.

A resolution of Council to enter into the licence to occupy with appropriate conditions would be required.

Officer's Recommendation

That Council enter into a licence to occupy with the Wooroolin Lions Club for 2 (two) small parcels of land within Lot 3 on SP125007 to erect a shed structure to showcase a historical peanut thrasher and relocate the original Wooroolin Train Station from the Wooroolin Sportsground to Dalton Park in Wooroolin (ex-rail corridor) subject to Council's standard licence to occupy terms, inclusive of the following conditions:

- A nominal licence to occupy fee of \$75 per annum, plus GST
- The final location and area of the licence to occupy shall be determined and approved by the Chief Executive Officer prior to execution of the licence to occupy.
- The Wooroolin Lions Club will be responsible for the ongoing maintenance of the infrastructure established by the group.
- The Wooroolin Lions Club will obtain all necessary building approvals for the infrastructure to be established on the sites.
- The rail building be utilised as a static display only.
- Council planning approval be obtained prior to any future or proposed use of the structures.
- The rail building be upgraded to an appropriate standard as determined by the Chief Executive Officer to ensure amenity of the area is maintained.
- No water or power connections are to be made to the structures without prior Council approval.
- All asbestos material shall be removed prior to relocation of the rail building.

Resolution:

Moved Cr TW Fleischfresser, seconded Cr RJ Frohloff.

That Council consider the 2 projects (1. Erection of a shed structure to house a historical peanut thrasher and 2. Wooroolin Train Station relocation) proposed by the Wooroolin Lions Club separately.

Carried 5/2 FOR VOTE - Cr KM Campbell (Mayor), Cr RJ Frohloff, Cr GA Jones, Cr DA Potter, Cr TW Fleischfresser AGAINST VOTE - Cr KA Duff, Cr RLA Heit

Resolution:

Moved Cr TW Fleischfresser, seconded Cr RLA Heit.

That Council enter into a licence to occupy with the Wooroolin Lions Club for a parcel of land within Lot 3 on SP125007 to erect a shed structure to showcase a historical peanut thrasher subject to Council's standard licence to occupy terms, inclusive of the following conditions:

- A nominal licence to occupy fee of \$75 per annum, plus GST
- The final location and area of the licence to occupy shall be determined and approved by the Chief Executive Officer prior to execution of the licence to occupy.
- The Wooroolin Lions Club will be responsible for the ongoing maintenance of the infrastructure established by the group.
- The Wooroolin Lions Club will obtain all necessary building approvals for the infrastructure to be established on the sites.

Carried 7/0 FOR VOTE - Councillors voted unanimously

Resolution:

Moved Cr RLA Heit, seconded Cr KA Duff.

That Council enter into a licence to occupy with the Wooroolin Lions Club for a parcel of land within Lot 3 on SP125007 to relocate the original Wooroolin Train Station from the Wooroolin Sportsground to Dalton Park in Wooroolin (ex-rail corridor) subject to Council's standard licence to occupy terms, inclusive of the following conditions:

- A nominal licence to occupy fee of \$75 per annum, plus GST
- The final location and area of the licence to occupy shall be determined and approved by the Chief Executive Officer prior to execution of the licence to occupy.
- The Wooroolin Lions Club will be responsible for the ongoing maintenance of the infrastructure established by the group.
- The Wooroolin Lions Club will obtain all necessary building approvals for the infrastructure to be established on the site.
- The rail building be utilised as a static display only.
- Council planning approval be obtained prior to any future or proposed use of the structures.
- The rail building be upgraded to an appropriate standard as determined by the Chief Executive Officer to ensure amenity of the area is maintained.
- No water or power connections are to be made to the structures without prior Council approval.
- All asbestos material shall be removed prior to relocation of the rail building.

Carried 5/2 FOR VOTE - Cr KM Campbell (Mayor), Cr GA Jones, Cr DA Potter, Cr KA Duff, Cr RLA Heit AGAINST VOTE - Cr RJ Frohloff, Cr TW Fleischfresser

ADJOURNMENT:

Motion:

Moved Cr DA Potter, seconded Cr RLA Heit.

That the meeting adjourn for twenty (20) minutes

Carried 7/0

FOR VOTE - Councillors voted unanimously

During the adjournment a citizenship ceremony was held for:

Janet Wilson
Edwin Mamangun
Marielle Alyssa Gasis Mamangun
Marielle Alexa Gasis Mamangun
Shirley Masnata
Tony Arbuckle
Terry Agard
Barbara Law

RESUMPTION:

Motion:

Moved Cr RJ Frohloff, seconded Cr DA Potter.

That the meeting resume at 11.11am with attendance as previous to the adjournment

Carried 7/0 FOR VOTE - Councillors voted unanimously

- 10. Portfolio Finance, ICT & Human Resources
- 10.1 Finance, ICT and Human Resources Portfolio Report

Summary

Cr Heit presented her Finance, ICT and Human Resources Portfolio Report to Council.

Officer's Recommendation

That Cr Heit's Finance, ICT and Human Resources Portfolio Report to Council be received.

Resolution:

Moved Cr RLA Heit, seconded Cr DA Potter.

That Cr Heit's Finance, ICT and Human Resources Portfolio Report to Council be received.

Financial Report:

The financial statements are as at 31 December 2017.

The financial results are performing to target with 50% of the year completed. The revenue and expenditure items percentage to budget is generally reflective of 50%.

Items which deviate slightly from 50% are as follows:

- Fees and Charges is running at 59% due to revenue received from Rate Certificates, timing
 of the recognition of the Commission for the State Fire Levy, Planning and Land
 Management Charges, Kingaroy Waste Management Fees and Fees for water sales to
 Irrigators in Blackbutt.
- Other Income is at 64% of budget and includes items such as Workcover Wage Reimbursements and other Miscellaneous Income like, sale of scrap steel and insurance claim reimbursements.

The capital budget adjustment to reflect the Works for Queensland Round 2 funding is included in the 2nd quarter budget review and is before Council for approval today.

As I mentioned last month the capital expenditure reflects the write off adjustments as assets are capitalised from Work in Progress.

Ratios

All indicators are within the desired range..

Capex Report

The capex report for this month has been included for the information of Council. Actual expenditure at the end of November was \$11.412m or 35% of the available budget. Taking committed expenditure into account takes the total spend to 48.2% of the available capital budget.

Works for Queensland

At reporting date, \$751,950 had been spent on the Round 2 Projects. The expenditure report is provided for the information in today's agenda.

Rating and Rate Recovery

Since referring overdue ratepayers to the debt collection agency over \$500,000 in overdue rates has been recovered which is beneficial to council finances.

Staff are currently working with Recoveries and Reconstruction (R&R) to compile the first list of properties earmarked to proceed to Court action. At the present time, 238 properties have been confirmed with another 17 or so to be further reviewed as to whether or not Court action should proceed at this time.

Second Quarter Budget Review Financial Year 2018

The operating budget result is better detailed in the Council agenda with the projected surplus following the second quarter review at \$1.141m compared to the original budgeted surplus projection of \$577,000. Some key points of notes are:

- the known effect of the redundancy program is reflected in this review as well as,
- the inclusion of the Flood Restoration Program as a result of the restoration works from TC Debbie.

A further review of the operating result for the next 9 years is to be undertaken with the Senior Executive Team and will be reported in the third quarter review of the current budget.

The second quarter capital budget review is also shown in detail in the agenda with the key point to note being:

• \$2,862,700 has been taken from the proposed Waste Water Capex Budget and transferred to Restricted Cash. This funding is for ongoing network renewals; sewer relining for example. The network renewal program will basically become a larger program and is expected to be delivered in 2018/2019 financial year. This larger program will utilise a combination of funds from this financial year and the 2018/19 financial year. An approach like this provides purchasing savings and economies of scale benefits as a larger program of works.

Human Resources

Recruitment for this years' trainee positions will begin in February with anticipated start date of April. I encourage potential applicants to keep an eye on the media outlets for application information for these wonderful opportunities.

In closing I would like to put on record my appreciation for the staff over the festive season for two reasons.

Firstly in assisting with the set up of Lady Flo's State funeral. A number of staff in particular Gary Wall, Carolyn Knudsen and Michael Hunter were heavily involved in the logistics of the day but also many staff in tidying up the town, setting up and manning barricades. It certainly contributed to the success of the day and reflected well on our community.

Secondly in the aftermath of the Boxing Day storm a number of farmers have complimented Council in their swiftness to respond to clearing roads and the damage inflicted by the storm.

Thank you to the staff for your work in this area.

Carried 7/0 FOR VOTE - Councillors voted unanimously

10.2 Finance (F)

Officer's Reports

10.2.1 F - 2448678 - Monthly Financial Statements

Summary

The following information provides a Council's position as at 31 December 2017.

Officer's Recommendation

That the Monthly Financial Report as at 31 December 2017 be received and noted.

Key Performance Indicators

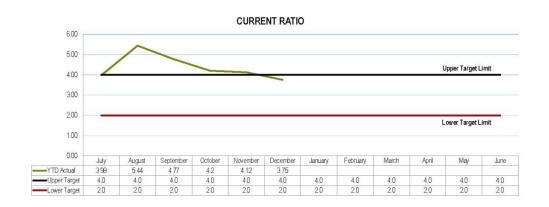
Key Performance Indicators - Monthly Reporting

Description	perating tal cash held	Number of months operating cash $Gash\ Held-Releading$ expenditure covered by working cash (Total Operating Expense – Dep)	This measures the extent to which Current. Council has liquid assets available to Current Limmeet short term financial obligations	Percentage of Restricted Cash and Restricted Cash $+ Non-$ Long Term Liabillities backed by Cash	This indicates Council's ability to meet the interest Expense $+ L$ current debt instalments with recurrent revenue	Total Cash that Council held at	To what exent our debt will be covered by total assets $Current \ and \ Non-Total A.$	This ratio provides an indication of $\underbrace{Net \ Cash \ from \ Operations + In}_{Cash \ Operating \ Revenu}$	This ratio demonstrates the extent which operating revenues are being used to a meet the financing charges
Formula	ion)/Number of Periods	Cash Held – Restricted Cash (Total Operating Expense – Depreciation)/Number of Periods	Current Assets Current liabilities	${\it CashHeld} \\ {\it RestrictedCash+Non-CurrentBorrowings}$	Interest Expense + Loan Redemption Total Operating Revenue	Cash Held at Period End	Current and Non – Current Loans Total Assets	Net Cash from Operations + Interest Revenue and Expense Cash Operating Revenue + Interest Revenue	Net Interest Expense on Debt Service Total Operating Revenue
SBBC's Tarnet	Target greater than or equal to 1 months	Target greater than or equal to 1 months	Target between 2.0 & 4.0	Target greater than or equal to 59%	Target less than or equal to 10%	Target greater than or equal to \$23M \$	Target less than or equal to 10%	Target greater than or equal to 20%	Target between 0% and 5%
Status		`	>	>	`	>	×	>	>
Dec-17 Comments		2.8	3.75	%59	4.0%	34.56	3.9%	20%	3.2%

Graphs – Key Performance Indicators

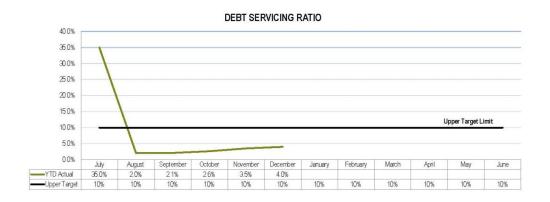






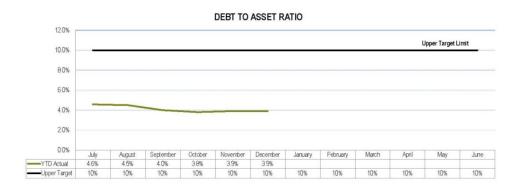
Graphs – Key Performance Indicators





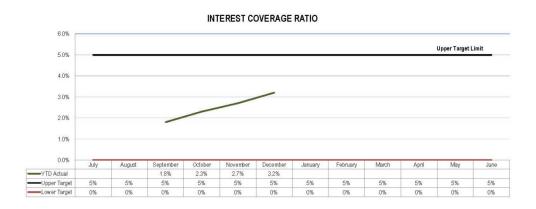


Graphs – Key Performance Indicators



OPERATING PERFORMANCE





Statement of Comprehensive Income

Statement of Comprehensive Income

as at 31 December 2017 50% of Year Complete

	2017 \$	Original Budget \$	Variance %
Income			
Revenue			
Recurrent Revenue			
Rates, Levies and Charges	22,866,286	45,388,370	50%
Fees and Charges	2,324,037	3,957,710	59%
Rental Income	233,405	491,725	47%
Interest Received	499,900	1,036,586	48%
Sales Revenue	1,484,985	3,014,212	49%
Other Income	253,578	395,251	64%
Grants, Subsidies, Contributions and Donations	2,774,141	7,357,573	38%
	30,436,331	61,641,427	
Capital Revenue			
Grants, Subsidies, Contributions and Donations	5,298,855	4,616,677	115%
Total Revenue	35,735,186	66,258,104	
Total Income	35,735,186	66,258,104	
Expenses			
Recurrent Expenses			
Employee Benefits	11,700,595	22,626,176	52%
Materials and Services	10,969,032	21,511,372	51%
Finance Costs	1,012,097	2,093,111	48%
Depreciation and Amortisation	8,085,416	14,833,103	55%
	31,767,140	61,063,762	
Capital Expenses	1,565,711	(475,475)	-329%
Total Expense	33,332,851	60,588,287	
Net Result	2,402,336	5,669,817	

Statement of Financial Position

Statement of Financial Position

as at 31 December 2017

	2017	Original Budget	Amended Budget
	\$	\$	\$
Current Assets			
Cash and Cash Equivalents	34,564,076	28,727,735	=
Trade and Other Receivables	5,113,103	6,005,083	5,644,541
Inventories	1,139,867	1,218,556	-
Investments	-	-	-
Total Current Assets	40,817,045	35,951,375	5,644,541
Non-Current Assets			
Trade and Other Receivables	2,223,334		-
Property, Plant and Equipment	945,191,780	905,224,735	
Intangible Assets	8,587,076	8,084,869	=
Total Non-Current Assets	956,002,189	913,309,604	=
TOTAL ASSETS	996,819,235	949,260,979	5,644,541
Current Liabilities			
Trade and Other Payables	3,392,111	4,832,251	_
Borrowings	3,975,066		
Provisions	3,521,618		_
Unearned Revenue	127,440		192
Total Current Liabilities	10,888,795		-
Non-Current Liabilities			
Borrowings	35,167,124	38,267,463	_
Provisions	13,889,126		_
Unearned Revenue	2,114,943		_
Total Non-Current Liabilities	49,056,250		
Total Non-Surrent Liabilities	43,000,200	00,040,210	
TOTAL LIABILITIES	62,187,428	61,036,504	-
NET COMMUNITY ASSETS	934,631,807	888,224,475	5,644,541
Community Equity			
Community Equity Asset Revaluation Surplus	507,673,393	447,079,656	
Retained Surplus/(Deficiency)	426,958,413		5,644,541
Retained Surplus/(Dentiently)	420,950,413	441,144,019	5,044,541
TOTAL COMMUNITY EQUITY	934,631,807	888,224,475	5,644,541

Resolution:

Moved Cr RLA Heit, seconded Cr KA Duff.

That the Monthly Financial Report as at 31 December 2017 be received and noted.

Carried 7/0 FOR VOTE - Councillors voted unanimously

10.2.2 F - 2448993 - Second Quarter Review of 2017/2018 Operating and Capital Budgets

Summary

Operating Budget

A review of the 2018 Budget has been undertaken as at 31 December 2017. The amended Operational Budget results in an operating surplus of \$1,141,164.

Attached to this report are the Long Term Financial Sustainability Statements.

The table below shows the projected changes compared to the original budget:

	Original	First Quarter	Second Quarter
General Operations	\$(250,433)	\$(148,463)	\$(21,380)
Plant and Fleet	\$48,140	\$(60,881)	\$107,629
Water	\$88,723	\$88,723	\$163,793
Waste Water	\$513,466	\$513,466	\$477,976
Waste	\$177,769	\$168,769	\$245,805
Flood Restoration	-	•	\$167,341
	\$577,665	\$561,614	\$1,141,164

Comment

The known effect of the redundancy program is reflected in this review as well as the inclusion of the Flood Restoration Program as a result of the restoration works from TC Debbie.

Capital Budget

The Capital Budget second quarter revision report is also attached.

Second Quarter revision adjustments are scattered throughout the report with the most significant adjustments as follows:

Roads and Drainage Services:

- Inclusion of \$175,000 paid in the 2016/2017 financial year for Murphy Road;
- Inclusion of \$30,000 for the Haly Street, Kingaroy footpath;
- \$70,000 for the Alford Street, Kingaroy cycleway; and
- \$42,000 for the Cairns Street, Nanango cycleway.

Wastewater Services:

• \$2,862,700 has been taken from the proposed Capex Budget and transferred to Restricted Cash. This funding is for ongoing network renewals. The network renewal program is expected to be delivered in 2018/2019 financial year using funding from this financial year

(2017/18) and 2018/2019. This approach provides purchasing and economies of scale benefits as a larger program of works.

Officer's Recommendation

That in accordance with Section 170(3) of the *Local Government Regulation 2012* the revised Budget be adopted.

Budget Comprehensive Income Statement

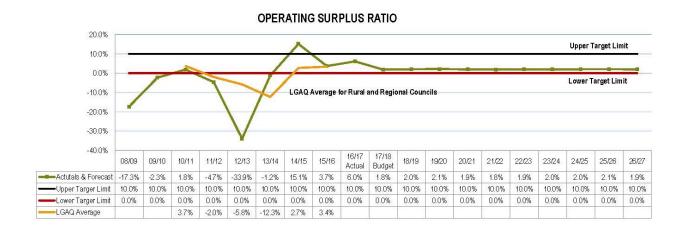
Revenue Reversible Reversible Revenue Fees and Charges - 2,324,037 - 3,957,710 - 3,857,710 - 3,857,710 - 4,44,405 - 10,085,86 - 10,085,86 - 10,085,86 - 10,085,86 - 10,085,86 - 10,085,86 - 10,085,86 - 10,085,86 - 10,085,86 - 10,085,86 - 10,085,86 - 10,085,86 - 10,085,86 - 10,085,86 - 10,085,86 - 10,085,870 - 45,379,370 - 45,379,370 - 45,379,370 - 45,379,370 - 45,379,370 - 45,379,370 - 45,379,370 - 45,379,370 - 45,379,370 - 45,379,370 - 45,379,370 - 10,41,775 - 40,11,77							
Contributions and Donations							
pes defected by the contributions and Donations and Donation and Donations and Donatio							
and Charges	2000 245 4 064 622	4 14 5 001	4 212 407	4 200 671	4 407 884	350 033 1 350 038	4 763 246
rd Charges 253,578 - 385,251 - 391,751 - 422,670 - 45,379,370 - 45,379,370 - 45,379,370 - 45,379,370 - 45,379,370 - 45,379,370 - 491,725 - 1,484,985 - 3,014,212 - 4,616,677 - 6,814,177 - 35,806,190 - 66,268,104 - 66,147,142 - 69,253,310 - 16,250 - 4,616,577 - 4,616,677 - 69,253,310 - 16,250 - 4,616,577 - 4,616,677 - 69,253,310 - 16,265,711 - 4,75,475 - 466,250 - 4,66,250 - 4,66,250 - 4,616,250 - 4,		1 1	- 4,515,407 - 170,557 -	1 1	e a	ie en	1 235 307
nd Charges - 22.866.286 - 45.388.370 - 45.379.370 - 45.379.370 - 45.379.370 - 45.379.370 - 45.379.370 - 45.379.370 - 45.379.370 - 47.3750 - 491.725 - 491.725 - 491.725 - 491.725 - 491.725 - 1,484.985 - 1,484.985 - 1,484.985 - 1,484.427 - 1,259.111 - 8,111,325 - 1,280.840 - 7,357.573 - 7,259.111 - 8,111,325 - 1,280.140 - 1,280.845 - 4,616.677 - 4,616.677 - 68.14,177 - 1,289.111 - 8,111,325 - 1,289.111 - 8,111,325 - 1,289.111 - 8,111,325 - 1,289.111 - 8,111,325 - 1,289.111 - 8,111,325 - 1,289.111 - 8,111,325 - 1,289.111 - 8,111,325 - 1,289.111 - 8,111,325 - 1,289.111 - 8,111,325 - 1,289.111 - 8,111,325 - 1,289.111 - 8,111,325 - 1,289.111 - 8,111,325 - 1,289.111 - 8,111,325 - 1,289.111 - 1,289.11 - 1,289.111 - 1,289.111 - 1,289.111 - 1,289.111 - 1,289.11 - 1,289.11 - 1,289.11 - 1,289.11 - 1,289.11 - 1,289.11 - 1,289.11 - 1,289.11 - 1,289.11 - 1,289.11 - 1,289.11 - 1,289.11 - 1,289.11	,	1	- 441896 -	-1	1	1	487.878
es, Contributions and Donations - 1,484,985 - 3,014,212 - 3,014,212 - 3,014,212 - 3,014,212 - 2,800,840 - 7,357,573 - 7,259,111 - 8,111,325 - 1,2800,840 - 7,357,573 - 7,259,111 - 8,111,325 - 1,280,0840 - 7,357,573 - 7,259,111 - 8,111,325 - 1,280,0840 - 6,289,755 - 4,616,677 - 4,616,677 - 6,814,177 - 6,814,177 - 6,814,177 - 6,814,177 - 6,814,177 - 6,814,177 - 6,814,177 - 1,565,711 - 475,475 - 466,250 - 466,250 - 466,250 - 1,565,711 - 475,475 - 466,250 - 466,250 - 466,250 - 1,641,1833,103 - 14,833,103 - 14,833,103 - 14,833,103 - 14,833,103 - 14,833,103 - 10,111,198 - 2,056,176 - 2,164,340 - 1,012,098 - 2,056,176 - 2,104,420 - 2,1044,233 - 2,105,564 - 2,1057,369	- 46	48	- 49.192.780 -	- 50	- 51	- 52	53.699.343
es. Contributions and Donations - 1,484,985 - 3,014,212 - 3,014,212 - 3,014,212 - 2,800,840 - 7,357,573 - 7,259,111 - 8,111,325 - 16,800,1305 - 61,641,427 - 61,630,466 - 62,439,133 - 16,800,1305 - 61,641,427 - 61,630,466 - 62,439,133 - 16,800,130 - 66,268,104 - 66,147,142 - 69,263,310 - 16,800,130 - 66,268,104 - 66,147,142 - 69,263,310 - 16,800,130 - 66,733,679 - 66,733,679 - 66,733,103 - 466,250 - 466,	1	1	- 532,255 -	31	- 0	- 3	587.651
es, Contributions and Donations - 2,800,840 - 7,357,573 - 7,259,111 - 8,111,325 - 1et Revenue - 30,507,335 - 61,641,427 - 61,530,465 - 62,439,133 - 1et - 35,806,190 - 66,268,104 - 66,147,142 - 69,263,310 - 35,806,190 - 66,268,104 - 66,147,142 - 69,263,310 - 15,665,711 - 4,75,475 - 466,250 - 466,250 - 466,250 - 16,247,142 - 69,263,310 - 16,240,480 - 66,733,579 - 66,13,392 - 69,719,660 - 10,240,480 - 66,733,579 - 66,613,392 - 69,719,660 - 10,240,480 - 66,733,103 - 14,833,103 - 14,833,103 - 11,711,198 - 22,265,170 - 22,476,170 - 2,090,110 - 2,	. 3	6	3,033,107 -	1	.03	1	3,058,930
es. Contributions and Donations - 5,298,855 - 4,616,677 - 61,530,466 - 62,439,133 - 65,298,103 - 4,616,677 - 66,298,104 - 66,298,104 - 66,298,104 - 66,147,142 - 69,253,310 - 1,565,711 - 4,75,475 - 466,250 - 466,250 - 466,250 - 466,250 - 466,250 - 166,250 -	i,	E	- 7,438,880 -	c	r.	E.	7,838,297
es, Contributions and Donations - 5,298,855 - 4,616,677 - 4,616,677 - 6,814,177 - 4,	- 62,439,133 - 62,740,016 -	63,980,048 - 65,016,445	- 66,072,877 -	67,149,747 - 68,2	68,247,459 - 69,36	69,366,416 - 70,507,041 -	71,669,752
es, Contributions and Donations - 5,298,855 - 4,616,677 - 4,616,677 - 6,814,177 - 4, 156,771 - 35,806,190 - 66,268,104 - 66,147,142 - 69,253,310 - 66, 166,250 - 466,250 - 466,250 - 466,250 - 466,250 - 67, 156,250 - 67, 156,250 - 67, 156,250 - 67,19,560 - 67, 166,250 - 67,19,560 - 67, 166,250 - 67,19,160 - 67,19,160 - 67,19,160 - 67,19,160 - 67,19,160 - 67,19,11,198 - 22,626,176 - 22,164,340 - 22,164,340 - 22,164,340 - 22,164,340 - 20,101,2098 - 20,093,111 - 2,090,110 -							
es, Contribution's and Donations - 5,298,355 - 4,616,617 - 4,616,617 - 66,147,142 - 69,253,310 - 66, 1,565,711 - 475,475 - 466,250 - 466,250 - 66,250 - 67,750 - 67, 1,565,711 - 475,475 - 66,613,392 - 69,719,560 - 67, 1,964,33 - 14,833,103 - 14,833,103 - 14,833,103 - 67, 1,102,098 - 22,626,176 - 22,476,176 - 22,164,340 - 22,1	ì	1	0.000			0 1	1000
- 38,806,190 - 66,288,104 - 66,147,142 - 69,263,310 - 66, 1,565,711 - 475,475 - 466,250 - 466,250 - 67, - 34,240,490 - 66,733,579 - 66,613,392 - 69,719,560 - 67, 190,33 - 14,833,103 - 14,833,103 - 15,21,21,14,198 - 22,21,16,340 - 22,117,11,198 - 20,93,111 - 2,090,110	- 6,814,177 - 4,154,711 -	4,237,805 - 4,322,561	- 4,409,012 -	4,497,192 - 4,5	4,587,136 - 4,67	4,6/8,8/8 - 4,//2,456 -	4,867,905
nses - 34,240,480 - 66,733,579 - 66,613,392 - 69,719,560 - 67, - 34,240,480 - 66,733,579 - 66,613,392 - 69,719,560 - 67, - 34,240,480 - 66,733,579 - 66,613,392 - 69,719,560 - 67, 8,105,305	- 69,253,310 - 66,894,727 -	68,217,853 - 69,339,006	- 70,481,889 -	71,646,939 - 72,8	72,834,595 - 74,04	74,045,294 - 75,279,497 -	76,537,657
- 34,240,480 - 66,733,579 - 66,613,392 - 69,719,560 - 67, - 34,240,480 - 66,733,579 - 66,613,392 - 69,719,560 - 67, - 34,240,480 - 66,733,579 - 66,613,392 - 69,719,560 - 67, 10,10,10,10,10,10,10,10,10,10,10,10,10,1							
- 34,240,480 - 66,733,579 - 66,613,392 - 69,719,560 - 6 8,105,305	- 466,250 - 466,350 -	466,452 - 466,556	- 466,662 -	466,770 - 4	466,880 - 46	466,993 - 467,108 -	467,225
8,105,305	- 69,719,560 - 67,361,077 -	68,684,305 - 69,805,562	- 70,948,551 -	72,113,709 - 73,3	73,301,475 - 74,51	74,512,287 - 75,746,605 -	77,004,882
8,105,305 14,833,103 14,833,103 14,833,103 196,433 467,139 513,815 542,787 11,711,198 2,26,26,176 22,476,176 22,146,340 2,093,111 2,090,110 2,090,110 10,817,546 21,044,233 21,055,647 21,667,629 231,842,881 61,063,762 60,968,861 61,297,969 6							
8,105,305 14,833,103 14,833,103 14,833,103 196,433 467,139 513,815 542,787 17,11,198 2,2626,116 2,2476,176 2,104,340 2,1031,7,546 21,044,233 21,055,647 21,667,529 2 31,842,881 61,063,762 60,968,861 61,297,969 6							
106,433 467,139 513,815 542,787 22,171,1498 22,637,776 22,476,176 22,104,340 2.2,104,340 2.0,103,111 2,090,110 2,090	14,833,103 15,058,000	15,286,690 15,519,244	15,755,730	15,996,227 16,2	16,240,802 16,48	16,489,527 16,742,479	16,999,738
11,711,198 22,526,176 22,476,176 22,184,340 1,012,098 2,093,111 2,090,110 2,090,110 10,817,546 21,044,233 21,055,647 21,667,629 31,842,581 61,063,762 60,968,861 61,297,969			587,527		į		648,677
10,817,546 21,044,233 21,055,647 21,667,629 31,842,581 61,063,762 60,968,861 61,297,969	22,164,340 22,493,833 2,090,110 2,163,698	22,887,580 23,350,522	23,822,723	24,304,388 24,7	24,795,671 25,29 1 888 630 1 71	25,296,785 25,807,917 1719,651 1,544,456	26,329,277
10,817,546 21,044,233 21,055,647 21,667,629 31,842,581 61,063,762 60,968,861 61,297,969			000				100,100
31,842,581 61,063,762 60,968,861 61,297,969	21,667,629 21,210,071	21,624,699 22,048,572	22,481,923	22,924,977 23,3	23,377,949 23,84	23,841,131 24,314,677	24,798,926
	61,297,969 61,479,245	62,617,321 63,773,542	64,866,338	65,882,396 66,9	66,914,313 67,97	67,970,583 69,045,487	70,308,820
TOTAL EXPENSES 31,842,581 61,063,762 60,968,851 61,297,969 61,47	61,297,969 61,479,245	62,617,321 63,773,542	64,866,338	65,882,396 66,9	66,914,313 67,97	67,970,583 69,045,487	70,308,820
Net Operating Surplus - 2,397,899 - 5,669,817 - 5,644,541 - 8,421,591 - 5,88		6,066,984 - 6,032,020 -	- 6,082,213 -	6,231,313 - 6,3	6,387,162 - 6,54	6,541,704 - 6,701,118 -	6,696,062

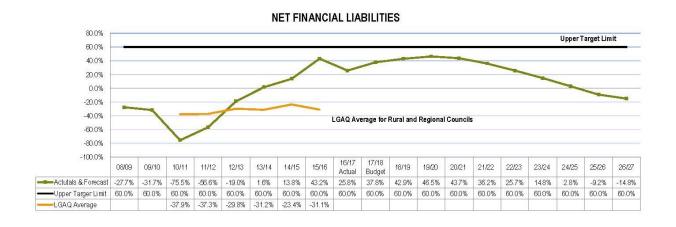
Projected Balance Sheet - South Burnett Regional Council - for Period 2017/2018 - 2026/2027

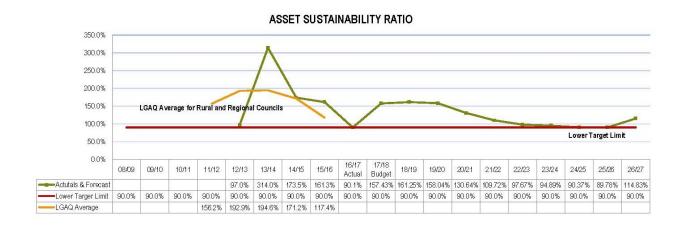
	Budget 2017/2018	Projected 2018/2019	Projected 2019/2020	Projected 2020/2021	Projected 2021/2022	Projected 2022/2023	Projected 2023/2024	Projected 2024/2025	Projected 2025/2026	Projected 2026/2027
	\$	\$	\$	\$	\$	\$	\$	\$	\$	\$
ASSETS Current Assets Cash and Cash Equivalents	30.319.380	31.146.821	28.739.336	30.620.440	31.853.776	34 897 772	38.418.121	42.596.791	51.043.766	51.976.922
Receivables	6,832,346	6,186,070	6,289,056	6,476,099	6,748,877	7,109,106	7,558,536	8,098,954	8,732,177	9,460,063
Inventories	1,218,556	1,242,927	1,267,786	1,293,142	1,319,004	1,345,385	1,372,292	1,399,738	1,427,733	1,456,288
Total Current Assets	38,370,282	38,575,819	36,296,179	38,389,680	39,921,657	43,352,263	47,348,949	52,095,483	61,203,676	62,893,274
Non Curent Assets Infrastructure, Property, Plant and Equipment	907,216,469	916,725,094	925,888,741	930,941,660	932,776,489	932,712,941	932,199,016	930,933,412	929,550,764	932,406,643
intangible Assets	6,064,808	607'66'''	/cs'/nc'/	818,012,1	06,400,0	0,080,080	6,283,209	050,108,0	0/6,559,6	5,298,945
Total Non Current Assets	915,301,338	924,524,363	933,396,698	938,152,479	939,684,227	939,311,536	938,482,285	936,895,048	935, 184, 334	937,705,586
Total Assets	953,671,620	963,100,182	969,692,877	976,542,159	979,605,884	982,663,799	985,831,234	988,990,531	996,388,010	1,000,598,860
LIABILITIES Current Liabilities Payables	5,739,646	6,464,186	6,486,679	6,510,915	6,535,681	6,560,987	6,586,846	6,613,273	6,640,277	6,667,875
Borrowings	2,387,352	2,488,576	2,814,214	3,030,525	3,373,279	3,535,328	3,588,943	3,759,057	3,587,871	3,877,185
Provisions	3,467,682	3,537,036	3,607,777	3,679,932	3,753,531	3,828,601	3,905,173	3,983,276	4,062,941	4,144,200
Total Current Liabilities	11,594,680	12,489,798	12,908,670	13,221,372	13,662,491	13,924,916	14,080,962	14,355,606	14,291,089	14,689,260
Non Curent Liabilities Borrowings - Non-Current Provisions - Non-Current	38,267,463 12,081,755	40,677,440 12,323,390	40,537,812 12,569,857	40,790,975 12,821,254	37,074,943 13,077,679	33,377,566 13,339,233	29,735,008 13,606,018	25,805,836 13,878,139	26,289,151 14,155,702	23,122,653 14,438,817
Total Non Current Liabilities	50,349,218	53,000,830	53,107,669	53,612,229	50,152,622	46,716,799	43,341,026	39,683,975	40,444,853	37,561,470
Total Liabilities	61,943,898	65,490,628	66,016,339	66,833,601	63,815,113	60,641,715	57,421,988	54,039,581	54,735,942	52,250,730
Net Assets	891,727,722	897,609,554	903,676,538	909,708,558	915,790,771	922,022,084	928,409,246	934,950,950	941,652,068	948,348,130
Equity Retained Earnings Revaluation reserves	443,896,593 447,831,129	449,778,425 447,831,129	455,845,409 447,831,129	461,877,429 447,831,129	467,959,642 447,831,129	474,190,955 447,831,129	480,578,117 447,831,129	487,119,821 447,831,129	493,820,939	500,517,001
Total Equity	891,727,722	897,609,554	903,676,538	909,708,558	915,790,771	922,022,084	928,409,246	934,950,950	941,652,068	948,348,130

Projected Cash Flow - South Burnett Regional Council - for Period 2017/2018 - 2026/2027

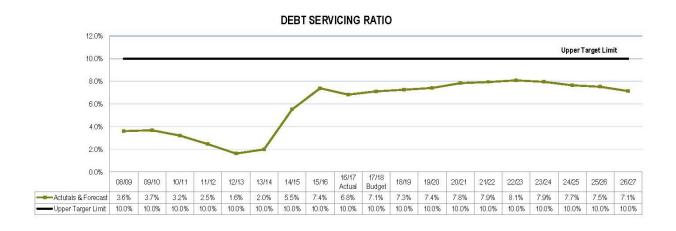
	Budget 2017/2018	Projected 2018/2019	Projected 2019/2020	Projected 2020/2021	Projected 2021/2022	Projected 2022/2023	Projected 2023/2024	Projected 2024/2025	Projected 2025/2026	Projected 2026/2027
	s	S	S	S	s	s	S	s	s	s
Cash Flows from Operating Activities Receipts:										
Receipts from Customers	64,156,022	66,166,945	56,771,311	67,840,296	68,930,756	70,043,129	71,177,858	72,335,396	/3,516,198	74,720,731
niterest Received Rental Income	491,725	501.559	511,589	521,819	532,255	542,900	553.757	564.832	576,128	587,651
Non Capital Grants and Contributions	8,108,325	7,206,482	7,282,032	7,358,413	7,435,633	7,513,706	7,592,642	7,672,446	7,753,132	7,834,712
Payments:										
Payment to Suppliers	-56,169,891	-54,500,084	-56,230,322	-57,339,700	-58,473,614	-59,631,370	-60,813,421	-62,020,388	-63,252,699	-64,511,009
Borrowing Costs	-2,090,110	-2,163,698	-2,253,638	-2,279,197	-2,218,435	-2,057,527	-1,888,630	-1,719,651	-1,544,456	-1,532,202
Net Cash Provided (or Used) in Operating Activities	15,246,071	17,976,204	16,861,273	16,897,537	17,018,418	17,238,898	17,466,827	17,694,147	17,927,046	17,996,201
Cash Flows from Investing Activities Receints:										
Proceeds from Sale of PPE	466,250	466,350	466,452	466,556	466,662	466,770	466,880	466,993	467,108	467,225
Grants, Subsidies, Contributions and Donations	6,814,177	4,154,711	4,237,805	4,322,561	4,409,012	4,497,192	4,587,136	4,678,878	4,772,456	4,867,905
Payments: Payments for PPE	-24,401,577	-24,281,025	-24,159,025	-20,275,025	-17,287,478	-15,623,536	-15,411,551	-14,902,290	-15,031,765	-19,520,990
Payments for Intangible Assets	0	0	0	0	0	0	0	0	0	0
Net Cash Provided (or Used) in Investing Activities	-17,121,150	-19,659,964	-19,454,768	-15,485,908	-12,411,804	-10,659,574	-10,357,535	-9,756,419	-9,792,201	-14,185,860
Cash Flows from Financing Activities Receipts:			Distriction of Control of Control	Control of American	82	87	9	9	200 En est 100 En est 100	Section 2010 Conference Conferenc
Proceeds from Borrowings	2,000,000	5,000,000	3,000,000	3,500,000	0	0	0	0	3,900,000	1,000,000
Payments: Repayments of borrowings	-2,387,352	-2,488,799	-2,813,990	-3,030,526	-3,373,278	-3,535,328	-3,588,943	-3,759,058	-3,587,871	-3,877,184
Net Cash Provided (or Used) in Financing Activities	-387,352	2,511,201	186,010	469,474	-3,373,278	-3,535,328	-3,588,943	-3,759,058	312,129	-2,877,184
Net Increase/(Decrease) in Cash and Cash Equivalents	-2,262,431	827,441	-2,407,485	1,881,103	1,233,336	3,043,996	3,520,349	4,178,670	8,446,974	933,157
Cash and Cash Equivalents at Beginning of Period	32,581,811	30,319,380	31,146,821	28,739,336	30,620,440	31,853,776	34,897,772	38,418,121	42,596,791	51,043,766
Cash and Cash Equivalents at End of Period	30,319,380	31,146,821	28,739,336	30,620,440	31,853,776	34,897,772	38,418,121	42,596,791	51,043,766	51,976,922



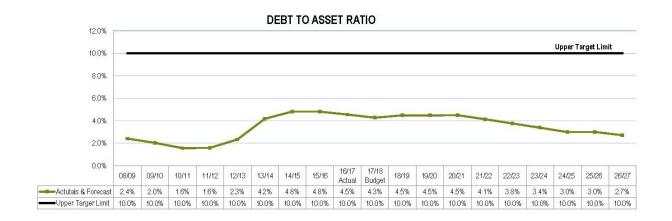


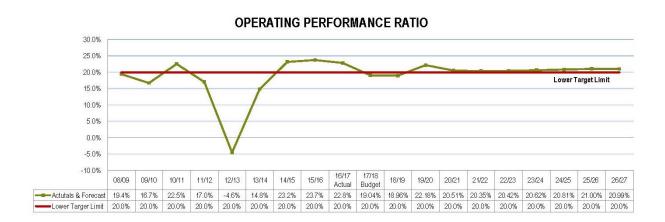


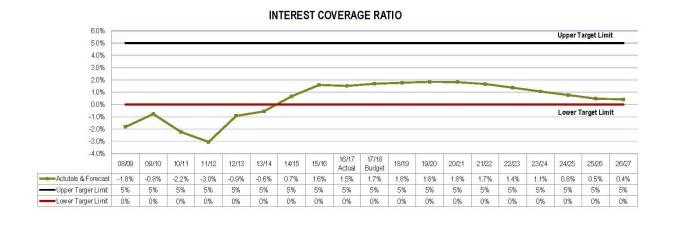












2017/2018 Capex Report for Council as at 31 December 2017

Project Code	Project Description	2017/2018 Adopted Budget	2016/2017 Budget Carryover	First Quarter Budget Adjustments	Second Quarter Budget Adjustments	Total Available Budget
Buildings & Othe Admin Office -						
Admin Onice -	Kiliya	45,000.00	301,000.00		- 315,768.00	30,232.00
Admin Office -	Nanan	100,000.00	180,000.00	-	273,000.00	553,000.00
Aerodrome - K	ingaroy		-	-		
Aerodromes - I	Nanango	60,000.00				60,000.00
Cemeteries - K	ingaro					
Cemeteries - M	lurgon	55,000.00		-	-	55,000.00
Cemeteries - P	roston	10,000.00	45,000.00	-	1-	55,000.00
Depot - Nanang	no	10,000.00	-	-		10,000.00
Depot - Kingar		-	30,000.00	2		30,000.00
		100,000.00	-		-	100,000.00
Depot - Wonda	i		53,500.00		-	53,500.00
SES- Nanango		-	120,000.00	-	190,000.00	310,000.00
Hall - Kingaroy	Town	35,000.00	88,000.00		- 34,568.00	88,432.00
Hall - Wondai N	Memori	30,000.00	-		- 30,000.00	
Hall - Blackbut	t Mem				·	
Museum - Nana	ango Rin	500,000.00	215,000.00	- 360,000.00	7,445.00	362,445.00
Parks & Garde	ns	305,000.00	30,000.00	- 30,000.00	-	305,000.00
		-	137,000.00	3		137,000.00
Priv Hospital -		100,000.00	137,150.00	- 46,750.00	14	190,400.00
Saleyards - Co	olabun	17,000.00		-		17,000.00
Swimming Poo	ol - King	400,000.00				400,000.00
Swimming Poo	ol - Murg					
Swimming Poo	ol - Nana	150,000.00			-	150,000.00
Tourism - Yalla	akool	100,000.00				100,000.00
		47,000.00	7,000.00	-	-	54,000.00
Tourism - Lake			76,500.00	-	-	76,500.00
Public Conven	iences	15,000.00	120,000.00			135,000.00
Sp/ground-Hive	esville	7,000.00	_	_	-	7,000.00
Tennis Courts	- Reg					
W4Q - Round 1	ļ.	-	50,000.00	-		50,000.00
W4Q - Round 2	2			611,100.00	- 92,500.00	518,600.00
Parks - Kingaro	оу	-	-	1,084,500.00	-	1,084,500.00
Parks - Nanang		5,000.00	73,000.00	9		78,000.00
				-	· ·	
2017/2018 Capex Report for C	Council	- as at 31 Decem	nber 2017 -			Page 1 of 3

Project Code	Project Description	2017/2018 Adopted Budget	2016/2017 Budget Carryover	First Quarter Budget Adjustments	Second Quarter Budget Adjustments	Total Available Budget
Parks - Blackbutt		30,000.00	9	-	-	30,000.00
Parks - Murgon		55,000.00	-	-		55,000.00
		2,176,000.00	1,663,150.00	1,258,850.00	- 2,391.00	5,095,609.00
Intangibles Business System						
		280,000.00	620,860.00	1.5		900,860.00
Plant & Equipment		280,000.00	620,860.00	-		900,860.00
Info Serv - ICT		610,000.00	18,000.00	-		628,000.00
Plant & Fleet Man	age	1,982,000.00	452,000.00	18	.=	2,434,000.00
		2,592,000.00	470,000.00		-	3,062,000.00
Roads W4Q - Round 1			,			, ,
W4Q - Round 2		1,910,000.00	¥	292,700.00	- 80,200.00	2,122,500.00
Bridges		-	-	2,020,000.00	-	2,020,000.00
		682,000.00	-	14	-	682,000.00
Rural Drainage		130,000.00	-	-	-	130,000.00
Pavement Rehab		2,848,000.00	385,000.00	- 65,000.00	175,000.00	3,343,000.00
Footpaths & Cycleway		430,000.00	5,000.00	-	142,000.00	577,000.00
Reseals						
Town Download		2,000,000.00	-	-	-	2,000,000.00
Town Developme		712,000.00	-	1=		712,000.00
TIDS - LRRS Proj	ects	1,475,000.00	-	-	22,083.00	1,497,083.00
Roads to Recover	ry	2,260,000.00	480,000.00	-	- 69,000.00	2,671,000.00
General		10,000.00	-	-		10,000.00
Urban Drainage		100,000.00			- 22,083.00	77,917.00
		12,557,000.00	870,000.00	2,247,700.00	167,800.00	15,842,500.00
Water Services		12,557,000.00	870,000.00	2,247,700.00	167,800.00	15,842,500.00
Water - General C	• • • • • • • • • • • • • • • • • • • •	v	-	-	-	-
Water - Blackbutt		100,000.00	20,000.00	2,000.00		122,000.00
Water - Kingaroy		2,700,000.00	1,821,900.00	200,000.00		4,721,900.00
Water - Kumbia		200,000.00	-	-		200,000.00
Water - Murgon		150,000.00	71,000.00			221,000.00
Water - Nanango		·				
Water - Proston		320,000.00	80,000.00			400,000.00
Rural Water - Pro	sto	50,000.00	_	-	-	50,000.00
		100,000.00	65,000.00	-	-	165,000.00

2017/2016 Capex Report for Council -as at 31 December 2017 - Page 2 of 3

Project Code	Project Description	2017/2018 Adopted Budget	2016/2017 Budget Carryover	First Quarter Budget Adjustments	Second Quarter Budget Adjustments	Total Available Budget
Water - Wond	ai					
		200,000.00	50,000.00	-	-	250,000.00
Water - Woord	oolin					
			100,000.00	_		100,000.0
		3,820,000.00	2,207,900.00	202,000.00		6,229,900.0
lastewater Serv	vices					
Wastewater -	Blackbu					
14444	V!	100,000.00	180,000.00	8,000.00	- 280,000.00	8,000.0
Wastewater -	Kingaro	600,000.00		500,000.00	- 600,000.00	500,000.0
Wastewater -	Murgon	500,000.00		000,000.00	000,000.00	000,000.0
		200,000.00	750,000.00		- 550,000.00	400,000.0
Wastewater -	Nanango					
144	W4-1	200,000.00	517,700.00	-	- 717,700.00	
Wastewater -	wondai	200,000.00	815,000.00		- 715,000.00	300,000.0
		200,000.00	010,000.00		7 10,000.00	000,000.0
		1,300,000.00	2,262,700.00	508,000.00	- 2,862,700.00	1,208,000.0
Vaste						
Waste Manage	ement - R	91,538.00	165,000,00	65.780.00		322,318.0
		91,006.00	165,000.00	65,760.00	-	322,318.0
		91,538.00	165,000.00	65,780.00	-	322,318.0
		22,816,538.00	8,259,610.00	4,282,330.00	- 2,697,291.00	32,661,187.0

201 7/2016 Capex Report for Council -as at 31 December 2017 - Page 3 of 3

Resolution:

Moved Cr RLA Heit, seconded Cr RJ Frohloff.

That the Officer's Recommendation be adopted.

Carried 7/0 FOR VOTE - Councillors voted unanimously

11. Consideration of Notices of Motion

No Report.

12. Information Section (IS)

12.1 IS - 2448544 - Reports for the Information of Council

Summary

List of correspondence pending completion of assessment report Monthly Capital Works Report Road Maintenance Expenditure Report Works for Queensland (W4Q) Grant Projects Report – Round Two

Officer's Recommendation

That the reports be received.

Resolution:

Moved Cr DA Potter, seconded Cr KA Duff.

That the reports be received.

Carried 7/0 FOR VOTE - Councillors voted unanimously

CLOSED SESSION:

Motion:

Moved Cr RLA Heit, seconded Cr KA Duff.

That the meeting be closed to the public for Council discussions in accordance with Section 275(1)(e) contracts proposed to be made by it, of the Local Government Regulation 2012.

Carried 7/0 FOR VOTE - Councillors voted unanimously

ATTENDANCE:

Due to a perceived conflict of interest Cr RJ Frohloff left the meeting at 11.33am prior to the discussion on the tender for the lease of the Coolabunia Saleyards and Dip facilities.

OPEN COUNCIL:

Motion:

Moved Cr KA Duff, seconded Cr DA Potter.

That the meeting resume in Open Council.

Carried 6/0 FOR VOTE - Councillors voted unanimously ABSENT. DID NOT VOTE - Cr RJ Frohloff

Report:

The Mayor reported that whilst in Closed Session, in accordance with Section 275(1)(e) contracts proposed to be made by it, of the Local Government Regulation 2012, Council considered matters concerning tenders.

Motion:

Moved Cr DA Potter, seconded Cr GA Jones.

That the Mayor's report be received

Carried 6/0 FOR VOTE - Councillors voted unanimously ABSENT. DID NOT VOTE - Cr RJ Frohloff

Order of Business:

Moved Cr KM Campbell, seconded Cr TW Fleischfresser.

That preference in the order of business be given to Item 13.3 - CONF - 2439487 - Tender SBRC-17/08-06 - Lease of Coolabunia Saleyard & South Burnett Regional Council Dip Facilities.

Carried 6/0 FOR VOTE - Councillors voted unanimously ABSENT. DID NOT VOTE - Cr RJ Frohloff

- 13. Confidential Section
- 13.3 CONF 2439487 Tender SBRC-17/18-06 Lease of Coolabunia Saleyard & South Burnett Regional Council Dip Facilities

Reason for Confidentiality

This report is **CONFIDENTIAL** in accordance with Section 275(1)(e) of the Local Government Regulation 2012, which permits the meeting to be closed to the public for business relating to the following:

(e) contracts proposed to be made by it

Recommendation

That Council:

- 1. resolve to confirm AAM Group Pty Ltd as the preferred tenderer; and
- 2. in accordance with Section 257(1)(b) of the Local Government Act 2009 delegate to the Chief Executive Officer authority to undertake negotiations and finalisation of the commercial terms for Council approval prior to lease execution.

Resolution:

Moved Cr GA Jones, seconded Cr DA Potter.

That the Officer's Recommendation be adopted.

Carried 5/1
FOR VOTE - Cr KM Campbell (Mayor), Cr GA Jones, Cr DA Potter,
Cr TW Fleischfresser, Cr RLA Heit
AGAINST VOTE - Cr KA Duff
ABSENT. DID NOT VOTE - Cr RJ Frohloff

ATTENDANCE:

Cr RJ Frohloff returned to the meeting at 11:59 AM

13.1 CONF - 2432662 - Exclusive Real Estate Agent - Sale of Surplus Properties

Reason for Confidentiality

This report is **CONFIDENTIAL** in accordance with Section 275(1)(e) of the Local Government Regulation 2012, which permits the meeting to be closed to the public for business relating to the following:

(e) contracts proposed to be made by it

Recommendation

That Council

- accept the tender and appoint Raine and Horne, Kingaroy as Council's exclusive Real Estate Agent for the sale of Council properties for a three (3) year term
- undertake an annual review of performance including the number of sales.

Resolution:

Moved Cr RJ Frohloff, seconded Cr TW Fleischfresser.

That the Officer's Recommendation be adopted.

Carried 7/0 FOR VOTE - Councillors voted unanimously

13.2 CONF - 2443845 - Tender for Sale of 41 Macalister Street Murgon

Reason for Confidentiality

This report is **CONFIDENTIAL** in accordance with Section 275(1)(e) of the Local Government Regulation 2012, which permits the meeting to be closed to the public for business relating to the following:

(e) contracts proposed to be made by it

Recommendation

That Council call tenders for the sale of the house and land located at 41 Macalister Street, Murgon.

Resolution:

Moved Cr RJ Frohloff, seconded Cr DA Potter.

That the Officer's Recommendation be adopted.

Carried 7/0 FOR VOTE - Councillors voted unanimously

Confirmed before me this20	D18
There being no further business the meeting was declared closed at 12.02pm.	